
BATHSENSE





THE PRODUCT PRICE BOOK

With effect from June, 2024





The Asian Paints Legacy Prevails

Asian Paints, renowned for its excellence in home décor since **1942**, is proud to welcome you to its very own Bath Division. Home to expert bath brands like **Bathsense and Ess Ess**, the Asian Paints Bath Division is built on extraordinary product design and is powered by flawless functionality and durability. Come, explore Asian Paints' spectacular array of complete bathroom solutions!







BATHSENSE

Bathsense by Asian Paints brings to you a distinct range of bath products, designed with the understanding that every family member is unique. Characterised by its expert craftsmanship and a range of cutting-edge products, Bathsense promises to cater to every quirk that runs in the family.

BATHSENSE with N = O C O N T R O L

Bathsense by Asian Paints brings to you its innovative range of intuitive water closets and showers engineered with NeoControl technology. You can now enjoy the smartest tech and the most luxurious bathroom experience on a daily basis.



Ess Ess by Asian Paints is a world of bathroom fittings and accessories, created with the idea of providing affordable and elegant bath experiences. Characterised by strong, durable, and reliable bath products, Ess Ess aims to offer long-lasting functionality and convenience, every step of the way.

TABLE OF CONTENTS

| Neocontrol Technology | 07 |
|---|----|
| Thermostatic Showers | 11 |
| Faucets and Fittings | 15 |
| Bathsense Gold Rush Pearl Glory Dimanta* Manhattan Obelisk Twist Springboard Victorian Ellipse Aloha* Balena Mystic Colossus Altius Invictus Theta* Spry* | |
| Ess Ess Proton Deon Primus Primus Pro New Echo Echo* Trend# Robus* Amplus#* Robus Pro# Croma Tarim | |
| Bathsense Kitchen Sinks | 66 |
| Sensors* | 70 |
| Bathsense | |

| Showers Bathsense Ess Ess | 74 |
|--|-----|
| | |
| Essentials And Accessories Bathsense Ess Ess | 80 |
| | |
| Sanitary Ware Collection | 92 |
| Wall-hung Closets Coupled Closets One-piece Closets EWC & Orissa Pans Table-top Basins Wall-mounted Basins Pedestrals Under-counter Basins Top-counter Basins Corner Basins Integrated One-piece Basins Glossy Black Sanware & Ivory Sanware | |
| Sanitary Ware Essentials PVC & Concealed Cisterns | 111 |
| Essentials PVC Flush Tanks Mechanical Concealed Cistern Mechanical Push Plates Pneumatic Concealed Cistern Pneumatic Push Plates Concealed Cistern Accessories | |
| Vanities | 119 |
| Floor-mounted Vanities | 113 |



BATHSENSE with NEOCONTROL TECHNOLOGY

Smart Water Closet | Smart Thermostatic Diverter

A range of intuitive and innovative showers and water closets enabled with NeoControl technology. Designed especially for those who see luxury as a necessity.





Shower with rain and mist flow



Smart water closet with remote control



Intuitive thermostatic diverter with temperature control



Auto-opening and closing of seat cover



Safe and innovative products



Foot sensor flushing



Multiple showering options



LED display screen

SMART WATER CLOSET



SWC-01-S
SMART WATER CLOSET
380X670X460
300 MM S TRAP
₹1,25,000



SWC-02-S
SMART WATER CLOSET
400X510X540
300 MM S TRAP
₹1,40,000

SMART THERMOSTATIC DIVERTER



BSCS101
20" SS CEILING
SHOWER SQUARE 2F
₹40,000



BSCS103

27.5" X 15" OASIS CEILING
SHOWER WITH MOOD
LIGHTINGMOOD SQUARE 3F

₹1,00,000



BSTU102

UPPER NEOCONTROL
THERMOSTATIC

₹22,500



BSTB102

BODY NEOCONTROL
THERMOSTATIC

₹50,000



BSBJ601 3" BODY JET SQUARE ₹7,500



Scan to view the demo of Smart Water Closet SWC-01-S



Scan to view the demo of Smart Water Closet SWC-02-S



Scan to view the demo of Oasis ceiling shower BSCS103



Scan to view the installation and usage of Thermostatic shower BSTU102







THERMOSTATIC SHOWERS

It is always better when temperatures are consistent, even when you are taking a bath. That is why we have designed thermostatic showers that are truly comfortable, easy to operate and give you the ability to regulate the flow whenever needed.





Control over temperature as per your convenience





Advanced engineering and superlative performance



Control over multiple showering options



Metal upper plate and handle for quality and endurance



Elegant and minimalistic design



Cartridge auto-off in case of cold water failure

THERMOSTATIC SHOWER



BSTU101

SQUARE UPPER FOR
THERMOSTATIC DIVERTER

₹4,500



BSTU201

UPPER WITH ROUND KNOBS
FOR 3 WAY THERMOSTAT

₹6,500



BSTU202

UPPER WITH SQUARE KNOBS
FOR 3 WAY THERMOSTAT

₹6,500



RETB103

BODY FOR THERMOSTATIC
DIVERTER

₹14,500



BSTB203

BODY FOR 3 WAY
THERMOSTATIC DIVERTER
₹14,500



BSCU101

UPPER CSC FOR THERMOSTATIC

₹1,500



BSBJ202

BATHSENSE BODY JET

BRASS SQUARE

₹6,000



BSBJ201
4.7" BRASS BODY
JET ROUND
₹6,000



BSBJ301 4" ABS BODY JET SQUARE ₹2,100



BSBJ402 2" BRASS BODY SHOWER SQUARE 2F ₹4,500



BSBJ401 2" BRASS BODY SHOWER ROUND 2F ₹4,500




BSBJ501 5" BODY JET SQUARE ₹6,000



BSBJ601 3" BODY JET SQUARE ₹7,500







FAUCETS AND FITTINGS

BATHSENSE

Gold Rush | Pearl Glory | Dimanta* | Manhattan | Obelisk | Twist Springboard | Victorian | Ellipse | Aloha* | Balena | Mystic Colossus | Altius | Invictus | Theta* | Spry*

Our collection of bath fittings has been created to truly understand you. Powered by expert craftsmanship, the series encompasses breath-taking design to deliver a truly incomparable experience.





26 mm ¾th inch spindles ensure abundant flow even at lower pressures



Showers that auto-clean when water is switched off



Dual flow aerator that saves water with foam and shower flow option



Superior plating and high corrosion resistance



Ultra-smooth handle movement



Works effectively at various pressures and temperatures



12 years warranty*

GOLD RUSH





GRBM101 SLBM W/O PWS ₹16,000



GRBM103 SLBM EB W/O PWS LENGTH OF SPOUT : 6.2" HEIGHT OF AERATOR : 10.9" ₹24,000



GRBC102 BIB COCK 2-IN-1 ₹7,000



GRSM401 SL SINK MIXER TM ₹15,500



GRDV202 BODY SLCD HIGH FLOW ₹5,300



GRDV202U UPPER SLCD COMPATIBLE WITH GRDV202 ₹9,540



GRDV101 SLCD FOR BASIN SPOUT ₹15,900



GRSP101 PLAIN SPOUT ₹7,000



GRSP102 **BUTTON SPOUT** ₹7,400



GRFV101* UPPER DUAL FV COMPATIBLE WITH E251K AND E251R ₹2,500



GRWM203 SLWM WITH TSA ONLY ₹15,900

PEARL GLORY





PGBM101 SLBM W/O PWS ₹12,000



PGBC102* BIB COCK 2-IN-1 ₹5,000



PGSM401* SL SINK MIXER TM ₹15,500



PGDV202* BODY SLCD HIGH FLOW ₹4,250



PGDV202U* UPPER SLCD COMPATIBLE WITH PGDV202 ₹9,540



PGDV101* SLCD FOR BASIN SPOUT ₹13,780



PGSP101 PLAIN SPOUT ₹5,300



PGSP102* **BUTTON SPOUT** ₹7,400



PGCU101* UPPER CSC COMPATIBLE WITH B2CC101 AND B2CC102 ₹1,800



PGWM203* SLWM WITH TSA ONLY ₹12,720

DIMANTA*





DIBM101* SLBM W/O PWS ₹7,500



DIBM103*

SLBM EB W/O PWS

LENGTH OF SPOUT: 5.4"
HEIGHT OF AERATOR: 9.7"

₹11,500



DIBC102*
BIB COCK 2-IN-1
₹5,000



DISM401* SL SINK MIXER TM ₹9,500



DIDV202*
BODY SLCD HIGH FLOW
₹4,250



DIDV202U*

UPPER SLCD

COMPATIBLE WITH DIDV202

₹7,950



DIDV101*
SLCD FOR BASIN SPOUT
₹10,500



DISP101*
PLAIN SPOUT
₹5,300



DIFV101*

UPPER DUAL FV

COMPATIBLE WITH E251K

AND E251R

₹1,800



DIWM203* SLWM WITH TSA ONLY ₹12,720

MANHATTAN





MABM101 SLBM W/O PWS ₹6,300



MABM102 SLBM WITH PWS ₹7,500



MABM103 SLBM EB W/O PWS LENGTH OF SPOUT : 6.1" HEIGHT OF AERATOR : 9.3" ₹8,950



MAPC101 PILLAR COCK ₹3,800



MAPC102 PILLAR COCK EB LENGTH OF SPOUT : 4.4" HEIGHT OF AERATOR : 8.8" ₹5,900



MABC101* BIB COCK WITH WF ₹2,300



MABC102 LONG BODY BIB COCK (FF) WF ₹3,200



MABC203* BIB COCK 2-IN-1 WITH WF ₹3,000



MAAC101N ANGLE COCK WITH WF ₹2,050



MASC101* SINK COCK WM WITH RSS & WF ₹4,500



MASC102* SINK COCK TM WITH RSS ₹4,600



MASM401* SINK MIXER TM ₹9,500



MADV202U UPPER SLCD HIGH FLOW COMPATIBLE WITH B2DV201 AND B2DV202 ₹3,450



MADV302U UPPER SLCD 3-INLET COMPATIBLE WITH B2DV302 ₹3,300



MADV203U UPPER SLCD 3-WAY NON THERMO ₹4,250



MASP101S BTS WITH WF ₹2,400



MASP102S BTS WITH BUTTON ATT ₹3,200



MADV102S BTS WITH BUTTON ATT ₹5,300



MACU101 UPPER CSC 15 & 20 MM COMPATIBLE WITH B2CC101, B2CC102 AND B2FC101 ₹1,400

OBELISK





OBBM101 SLBM W/O PWS ₹6,200



OBBM102*

SLBM EB W/O PWS

LENGTH OF SPOUT: 7.4"

HEIGHT OF AERATOR: 8.2"

₹8,950



OBPC101
PILLAR COCK
₹3,800



OBPC102

PILLAR COCK EB

LENGTH OF SPOUT: 6.6"

HEIGHT OF AERATOR: 8.4"

₹5,900



OBBC101 BIB COCK WITH WF ₹2,800



OBBC102
BIB COCK 2-IN-1 WITH WF
₹3,300



OBAC101

ANGLE COCK WITH WF

₹1,950



OBSM401* SINK MIXER TM ₹6,350



OBSC101*
SINK COCK WM WITH
RSS & WF
₹4,500



OBDV202U
SLCD UPPER HIGH FLOW
COMPATIBLE WITH B2DV201
AND B2DV202
₹3,300



OBDV203U

UPPER SLCD 3-WAY
NON THERMO

₹4,250



OBDV302U

SLCD UPPER 3 INLET

COMPATIBLE WITH B2DV302

₹3,000



OBDV102U

SLCD UPPER BASIN SPOUT
COMPATIBLE WITH B2BD101

₹5,300



OBSP101 BTS WITH WF ₹2,400



OBSP102
BTS WITH BUTTON ATT.
₹3,200



OBCU101

UPPER CSC 15 & 20 MM

COMPATIBLE WITH B2CC101,
B2CC102 AND B2FC101

₹1,400



OBWM101* SLWM WITH TSA ₹6,900



OBWM103*
WM WPF OHS WITH
BP & WF
₹7,500



OBWM104*
WM 3-IN-1 WPF TS & OHS
WITH BP & WF
₹8,250

TWIST





TWBM101 SLBM W/O PWS ₹6,200



TWBM102

SLBM EB W/O PWS

LENGTH OF SPOUT: 6.6"

HEIGHT OF AERATOR: 8.3"

₹6,900



TWPC101
PILLAR COCK
₹3,800



TWPC102

PILLAR COCK EB

LENGTH OF SPOUT: 6.7"

HEIGHT OF AERATOR: 8.3"

₹5,500



TWBC101

BIB COCK WITH WF

₹2,800



TWBC102
BIB COCK 2-IN-1 WITH WF
₹3,250



TWAC101

ANGLE COCK WITH WF

₹1,600



TWSM401* SINK MIXER TM ₹6,350



TWSC101
SINK COCK WM WITH
RSS & WF
₹3,800



TWDV202U

SLCD UPPER HIGH FLOW

COMPATIBLE WITH B2DV201

AND B2DV202

₹2,800



TWDV203U

UPPER SLCD 3-WAY
NON THERMO

₹4,000



TWDV302U
SLCD UPPER 3 INLET
COMPATIBLE WITH B2DV302
₹2,800



TWDV102U

SLCD UPPER BASIN SPOUT
COMPATIBLE WITH B2BD101

₹4,800



TWCU101

UPPER CSC 15 & 20 MM

COMPATIBLE WITH B2CC101,
B2CC102 AND B2FC101

₹1,200



TWSP101 BTS WITH WF ₹2,400



TWSP102
BTS WITH BUTTON ATT.
₹3,200



TWWM101 SLWM WITH TSA ₹6,900



TWWM103
WM WPF OHS WITH
BP & WF
₹7,500



TWWM104
WM 3-IN-1 WPF TS & OHS
WITH BP & WF
₹8,250

SPRINGBOARD





SRBM101 SLBM W/O PWS ₹6,200



SRBM102 SLBM EB W/O PWS LENGTH OF SPOUT : 8.0" HEIGHT OF AERATOR : 9.9" ₹8,950



SRPC101 PILLAR COCK ₹3,100



SRPC102 PILLAR COCK EB LENGTH OF SPOUT : 6.3" HEIGHT OF AERATOR : 7.7" ₹5,900



SRBC101 BIB COCK WITH WF ₹2,800



SRBC102 BIB COCK 2-IN-1 WITH WF ₹3,250



SRAC101 ANGLE COCK WITH WF ₹1,600



SRSM101* SINK MIXER SS (WM) ₹6,900



SRSM401* SINK MIXER TM ₹8,750



SRSC101* SINK COCK WM WITH RSS & WF ₹4,200



SRDV102U SLCD UPPER BASIN SPOUT COMPATIBLE WITH B2BD101 ₹4,800



SRDV202U SLCD UPPER REG & HF COMPATIBLE WITH B2DV201 AND B2DV202 ₹2,800



SRDV203U UPPER SLCD 3-WAY NON THERMO ₹4,250



SRDV302U SLCD UPPER 3 INLET COMPATIBLE WITH B2DV302 ₹2,800



SRSP101 BTS WITH WF ₹1,900



SRSP102 BTS WITH BUTTON ATT. ₹2,700



SRCU101 UPPER CSC 15 & 20 MM COMPATIBLE WITH B2CC101, B2CC102 AND B2FC101 ₹1,200



SRWM101 SLWM WITH TSA ₹6,900



SRWM103* WM WPF OHS WITH BP & WF ₹7,500



SRWM104* WM 3-IN-1 WPF TS & OHS WITH BP & WF ₹8,250

VICTORIAN





VTBM103 3 HOLE BASIN MIXER ₹8,500



VTPC101 PILLAR COCK ₹2,700



VTBC101 BIB COCK WITH WF ₹2,800



VTBC102 BIB COCK 2-IN-1 WITH WF ₹3,250



VTAC101 ANGLE COCK WITH WF ₹1,950



VTSP102 BTS WITH WF ₹1,950



VTCC101U UPPER CSC 15MM ₹1,400



VTWM102 WM WPS OHS WITH BP & WF ₹7,850



VTWM103 WM 3-IN-1 WPS TS & OHS WITH BPWF ₹8,400

ELLIPSE





ELBM101 SLBM W/O PWS ₹5,200



ELBM102

SLBM EB W/O PWS

LENGTH OF SPOUT: 6.4"

HEIGHT OF AERATOR: 7.0"

₹6,900



ELPC101
PILLAR COCK
₹3,100



ELPC102

PILLAR COCK EB

LENGTH OF SPOUT: 6.4"

HEIGHT OF AERATOR: 7.0"

₹5,500



ELBC101 BIB COCK WITH WF ₹2,800



ELBC102
BIB COCK 2-IN-1 WITH WF
₹3,250



ELAC101

ANGLE COCK WITH WF

₹1,750



ELSC101*
SINK COCK WM WITH
RSS & WF
₹3,100



ELSM101* SINK MIXER SS (WM) ₹6,400



ELSM401* SINK MIXER TM ₹6,350



ELDV102U

SLCD UPPER BASIN SPOUT
COMPATIBLE WITH B2BD101

₹4,800



ELDV202U

SLCD UPPER HIGH FLOW

COMPATIBLE WITH B2DV201

AND B2DV202

₹2,500



ELDV203U
UPPER SLCD 3-WAY
NON THERMO
₹3,600



ELDV302U
SLCD UPPER 3 INLET
COMPATIBLE WITH B2DV302
₹2,300



ELSP101 BTS WITH WF ₹1,900



ELSP102
BTS WITH BUTTON ATT
₹2,700



ELCU101

UPPER CSC 15 & 20 MM

COMPATIBLE WITH B2CC101,
B2CC102 AND B2FC101

₹990



ELWM101 SLWM WITH TSA ₹5,300



ELWM103* WM WPF OHS WITH BP & WF ₹7,500



ELWM104*
WM 3-IN-1 WPF TS & OHS
WITH BPWF
₹8,250

ALOHA*





AHBM101* SLBM W/O PWS ₹5,200



AHBM103N* SLBM EB LENGTH OF SPOUT : 5.9" HEIGHT OF AERATOR : 7.8" ₹6,900



AHPC101N* PILLAR COCK ₹3,100



AHPC103* PILLAR COCK EB LENGTH OF SPOUT : 5.9" HEIGHT OF AERATOR : 7.7" ₹4,900



AHBC101* BIB COCK WITH WF ₹2,300



AHBC205* BIB COCK 2-IN-1 WITH CARTRIDGE ₹3,000



AHAC101N* ANGLE COCK WITH WF ₹1,500



AHSM102N* SINK MIXER WM WITH U SPOUT ₹6,400



AHSM401* SINK MIXER TM ₹5,100



AHSC101N* ALOHA SINK COCK WM WITH RSS & WF ₹2,500



AHSC102N* ALOHA SINK COCK WM WITH ESS & WF ₹3,500



AHSC103N* SINK COCK WM WITH U SPOUT ₹3,100



AHSC201N* ALOHA SINK COCK TM WITH RSS ₹3,100



AHSC202N* ALOHA SINK COCK TM WITH ESS ₹3,900



AHSC203N* SINK COCK TM WITH U SPOUT ₹3,700



AHDV202U* UPPER SLCD HIGH FLOW COMPATIBLE WITH B2DV201 AND B2DV202 ₹2,100



AHDV203U* UPPER SLCD 3-WAY NON THERMO ₹3,600



AHDV302U UPPER SLCD 3-INLET SUITABLE FOR B2DV302 ₹2,200



AHBS101* UPPER SINGLE CON BASIN SPT COMPATIBLE WITH B2BS101 ₹3,000



AHBU101S* UPPER SLCD FOR BASIN SPOUT COMPATIBLE WITH B2BD101 ₹4,700



AHCU101* UPPER CSC 15 & 20 MM COMPATIBLE WITH B2CC101, B2CC102 AND B2FC101 ₹990



AHFC101U UPPER FLUSH COCK COMPATIBLE WITH E227, E222 AND B2FC101 ₹1,165



AHWM102N WM NON-TSA (SPOUT) ₹5,450



AHWM104N* WM WPF OHS WITH BP & WF (SPT) ₹7,500



AHWM106N WM 3-IN-1 WPF TS & OHS WITH BP & WF ₹7,800

BALENA





BABM101 SLBM W/O PWS ₹5,200



BABM102 SLBM WITH PWS ₹6,200



BABM103N SLBM EB LENGTH OF SPOUT : 5.9" HEIGHT OF AERATOR : 7.8" ₹6,900



BAPC101N PILLAR COCK ₹3,100



BAPC103 PILLAR COCK EXT WITH EXT SPT LENGTH OF SPOUT : 5.9" HEIGHT OF AERATOR : 7.7" ₹4,900



BABC101 BIB COCK WITH WF ₹2,300



BABC205 BIB COCK 2-IN-1 WITH CARTRIDGE ₹3,000



BAAC101N ANGLE COCK WITH WF ₹1,500



BASM102N SINK MIXER WM WITH U SPOUT ₹6,400



BASM301 SL SINK MIXER SS (WM) ₹5,500



BASM401 SINK MIXER TM ₹5,100



BASC101N* BALENA SINK COCK WM WITH RSS & WF ₹2,500



BASC102N* BALENA SINK COCK WM WITH ESS & WF ₹3,500



BASC103N SINK COCK WM WITH U SPOUT ₹3,100



BASC201N* BALENA SINK COCK TM WITH RSS ₹3,100



BASC202N* BALENA SINK COCK TM WITH ESS ₹3,900



BASC203N* SINK COCK TM WITH U SPOUT ₹3,700



BABS101 UPPER SINGLE CON BASIN SPT COMPATIBLE WITH B2BS101 CONCEALED BODY ₹3,000



BABU101S UPPER SLCD FOR BASIN SPOUT COMPATIBLE WITH B2BD101 ₹4,750



BADV202U UPPER SLCD HIGH FLOW COMPATIBLE WITH B2DV201 AND B2DV202 ₹2,100



BADV203U UPPER SLCD 3-WAY NON THERMO ₹3,600



BADV302U UPPER SLCD 3-INLET COMPATIBLE WITH B2DV302 ₹2,200



BASP101S BTS WITH WF ₹2,100



BASP102S BTS WITH BUTTON ATT. ₹2,900



BACU101 UPPER CSC 15 & 20 MM COMPATIBLE WITH B2CC101, B2CC102 AND B2FC101 ₹990



BAWM101N WM WITH TSA (SPOUT) ₹6,400



BAWM102N WM NON-TSA (SPOUT) ₹4,800



BAWM104N* WM WPF OHS WITH BP & WF (SPT) ₹7,500



BAWM106N* WM 3-IN-1 WPF TS & OHS WITH BP & WF ₹8,250

MYSTIC





MYBM101 SLBM ₹5,200



MYBM102

SLBM EB

LENGTH OF SPOUT: 9.0"
HEIGHT OF AERATOR: 6.3"

₹7,600



MYBM103
3H BASIN MIXER MYSTIC
₹11,500



MYPC101
PILLAR COCK
₹2,700



MYPC102

PILLAR COCK EB 250MM

HEIGHT TILL AERATOR: 9"

LENGTH OF SPOUT: 7"

₹4,100



MYBC101 BIB COCK ₹2,300



MYBC102 BIB COCK 2-IN-1 ₹2,600



MYAC101

ANGLE COCK WITH WF

₹1,750



MYSM202 SLSMTM ₹6,300



MYSM101 SINK MIXER (WM) ₹6,400



MYSC101 SINK COCK (WM) ₹3,800



MYDV111U

DIVERTER UPPER HF & REG PUSH
COMPATIBLE WITH B2DV201
AND B2DV202

₹2,500



MYDV112U

DIVERTER UPPER 3 INLET PUSH
COMPATIBLE WITH B2DV302

₹2,300



MYCC102U

UPPER SINGLE CON BASIN SPT

₹3,000



MYDV103U

BASIN SPOUT DIVERTER UPPER
COMPATIBLE WITH B2BD101

₹4,200



MYSP101 PLAIN SPOUT ₹1,900



MYSP102 BUTTON SPOUT ₹2,900



MYCC101U UPPER FOR CSC 15MM, 20 MM & FC COMPATIBLE WITH B2CC101, B2CC102 AND B2FC101 ₹1,300



MYWM201 SLWMTSA ₹5,800



MYWM101 WMTSA SHOWER SOLD SEPARATELY ₹7,400



MYWM102 WM NON TSA ₹5,450



MYWM103 WM OHS ₹7,500



MYWM104 WM 3-IN-1 ₹8,400

ALTIUS





ALBM101 SLBM W/O PWS ₹4,500



ALBM102

SLBM EB

LENGTH OF SPOUT: 6.5"
HEIGHT OF AERATOR: 8.9"

₹5,600



ALPC101
PILLAR COCK
₹2,000



ALPC102
PILLAR COCK EB
LENGTH OF SPOUT: 6.5"
HEIGHT OF AERATOR: 8.9"
₹3,000



ALBC101 BIB COCK WITH WF ₹1,900



ALBC102
BIB COCK 2-IN-1 WITH WF
₹2,400



ALAC101

ANGLE COCK WITH WF

₹1,400



ALSM101 SINK MIXER (WM) ₹5,200



ALSM201* SL SINK MIXER (WM) ₹5,000



ALSM202* SINK MIXER TM ₹5,500



ALSC101 SINK COCK (WM) ₹2,600



ALSC102
SINK COCK TM WITH RSS
₹3,150



ALDV101U

UPPER SLCD REG & HF

COMPATIBLE WITH E224M

AND E224N

₹1,900



ALCC102U

UPPER SINGLE CON WITH B SPT

COMPATIBLE WITH B2BS101

₹2,750



ALDV103U

UPPER SLCD FOR BASIN SPOUT

COMPATIBLE WITH B2BD101

₹3,900



ALDV111U UPPER SLCD HF PUSH PULL COMPATIBLE WITH B2DV201 AND B2DV202 ₹1,900



ALDV112U UPPER SLCD 3-INLET PUSH PULL COMPATIBLE WITH B2DV302 ₹2,050



ALDV113U UPPER SLCD 3-INLET NEW COMPATIBLE WITH E224Q ₹2,100



ALDV401U UPPER 2 CONCEALED WTH 4-WD COMPATIBLE WITH E226 AND E226N ₹2,350



UPPER CSC 15 & 20 MM COMPATIBLE WITH B2CC101, B2CC102 AND B2FC101 ₹900



ALSP101 PLAIN SPOUT ₹1,600



ALSP102 BTS WITH BUTTON ATT ₹2,200



ALWM105 SLWM ₹9,000



ALWM201* SLWM WITH TSA ₹5,300



ALWM101N WM WITH TSA BIG SHOWER SOLD SEPARATELY ₹6,050



ALWM102 WM NON TSA ₹4,800



ALWM103* WM WPF OHS WITH BP & WF ₹6,100



ALWM103N WM WPF OHS WITH BP & WF BIG ₹6,100



ALWM104N WM 3-IN-1 WPF TS & OHS WITH BP BIG ₹6,850

INVICTUS





INBM101 SLBM W/O PWS ₹4,500



INBM102

SLBM EB

LENGTH OF SPOUT: 5.85"
HEIGHT OF AERATOR: 8.25"

₹5,600



INPC101

PILLAR COCK

₹2,200



INPC102

PILLAR COCK EB

LENGTH OF SPOUT: 5.85"

HEIGHT OF AERATOR: 8.25"

₹3,000



INBC101
BIB COCK WITH WF
₹2,000



INBC102
BIB COCK 2-IN-1 WITH WF
₹2,600



INAC101

ANGLE COCK WITH WF

₹1,500



INDV101U

UPPER SLCD REG & HF

COMPATIBLE WITH E224M

AND E224N

₹2,050



INDV111U

UPPER SLCD HF PUSH PULL

COMPATIBLE WITH B2DV201

AND B2DV202

₹2,100



INDV112U

UPPER SLCD 3-INLET
PUSH PULL

COMPATIBLE WITH B2DV302

₹2,050



INDV113U

UPPER SLCD 3-INLET

COMPATIBLE WITH E224Q

₹2,100



INCC102U

UPPER SINGLE CON
WITH B SPT

COMPATIBLE WITH B2BS101

₹2,750



INDV103U

UPPER SLCD FOR
BASIN SPOUT

COMPATIBLE WITH B2BD101

₹3,900



INSM101 SINK MIXER (WM) ₹5,200



INSM201* SL SINK MIXER (WM) ₹5,500



INSM202* SL SINK MIXER (TM) ₹4,750



INSC101 SINK COCK (WM) ₹2,600



INSC102 SINK COCK TM WITH RSS ₹3,150



INSP101
PLAIN SPOUT
₹1,650



INSP102
BTS WITH BUTTON ATT.
₹2,400



INCC101U

UPPER CSC 15 & 20 MM

COMPATIBLE WITH B2CC101,
B2CC102 AND B2FC101

₹990



INWM201 SLWM WITH TSA ₹5,800



INWM101 WM WITH TSA SHOWER SOLD SEPARATELY ₹5,800



INWM102 WM NON TSA ₹5,450



INWM103
WM WPF OHS WITH
BP & WF
₹6,100



INWM104 WM 3-IN-1 WPF TS & OHS WITH BP ₹6,650

THETA*





THBM101* SLBM W/O PWS ₹4,000



THBM102*

SLBM EB

LENGTH OF SPOUT: 6.5"
HEIGHT OF AERATOR: 8.1"

₹5,600



THPC101*
PILLAR COCK
₹2,000



THPC102*
PILLAR COCK EB
LENGTH OF SPOUT: 5.35"
HEIGHT OF AERATOR: 8.2"
₹3,000



THBC101*
BIB COCK WITH WF
₹1,900



THBC102*
BIB COCK 2-IN-1 WITH WF
₹2,400



THAC101*

ANGLE COCK WITH WF

₹1,400



THSM101* SINK MIXER (WM) ₹4,900



THSM202* SINK MIXER TM ₹4,750



THSC101* SINK COCK (WM) ₹2,600



THDV101U*

UPPER SLCD REG & HF

COMPATIBLE WITH E224M

AND E224N

₹1,900



THDV111U*

UPPER SLCD HF PUSH PULL

COMPATIBLE WITH B2DV201

AND B2DV202

₹1,900



THDV112U*

UPPER SLCD 3-INLET PUSH PULL

COMPATIBLE WITH B2DV302

₹2,050



THDV113U*

UPPER SLCD 3-INLET

COMPATIBLE WITH E224Q

₹2,100



THDV103U*

UPPER SLCD FOR BASIN SPOUT

COMPATIBLE WITH B2BD101

₹3,900



THSP101*
PLAIN SPOUT
₹1,600



THSP102*
BTS WITH BUTTON ATT.
₹2,200



THCC101U*

UPPER CSC 15 & 20 MM

COMPATIBLE WITH B2CC101,
B2CC102 AND B2FC101

₹950



THWM201* SLWM WITH TSA ₹4,800



THWM101*

WM WITH TSA

SHOWER SOLD SEPARATELY

₹5,450



THWM102* WM NON TSA SHOWER SOLD SEPARATELY ₹4,800



THWM103* WM WPF OHS WITH BP & WF ₹6,100



THWM104*
WM 3-IN-1 WPF TS &
OHS WITH BP
₹6,850

SPRY*





SYBM101* SLBM W/O PWS ₹4,000



SYBM102* SLBM EB LENGTH OF SPOUT : 3.85" HEIGHT OF AERATOR : 8.0" ₹5,000



SYPC101* PILLAR COCK ₹1,900



SYPC102* PILLAR COCK EB LENGTH OF SPOUT : 3.75" HEIGHT OF AERATOR : 8.25" ₹3,250



SYBC101* BIB COCK WITH WF ₹1,800



SYBC102* BIB COCK 2-IN-1 WITH WF ₹2,250



SYAC101* ANGLE COCK WITH WF ₹1,400



SYCC101U* UPPER CSC 15 & 20 MM COMPATIBLE WITH B2CC101, B2CC102 AND B2FC101 ₹950



SYDV101U* UPPER SLCD REG & HF COMPATIBLE WITH E224M AND E224N ₹1,900



SYDV103U* UPPER SLCD FOR BASIN SPOUT COMPATIBLE WITH B2BD101 ₹3,900



SYDV111U* UPPER SLCD HF PUSH PULL COMPATIBLE WITH B2DV201 AND B2DV202

₹1,900



SYDV112U* UPPER SLCD 3-INLET PUSH PULL COMPATIBLE WITH B2DV302 ₹1,800



SYDV113U* UPPER SLCD 3-INLET COMPATIBLE WITH E224Q ₹1,800



SYSC101* SINK COCK (WM) ₹2,600



SYSM101* SINK MIXER (WM) ₹4,900



SYSM202* SINK MIXER TM ₹3,950



SYSP101*
PLAIN SPOUT
₹1,600



SYSP102*
BTS WITH BUTTON ATT.
₹2,200



SYWM101N*

WM WITH TSA WITH CART
SHOWER SOLD SEPARATELY
₹5,150



SYWM102* WM NON TSA ₹4,800



SYWM103* WM WP FOHS WITH BP & WF ₹4,425



SYWM103N*
WM WP FOHS WITH BP
& WF WITH CART
₹5,500



SYWM104*
WM 3-IN-1 WP FTS &
OHS WITH BP
₹5,100



SYWM104N*
WM 3-IN-1 WP FTS & OHS
WITH BP WITH CART
₹6,650



SYWM201* SLWM WITH TSA ₹4,800

COLOSSUS





CLBM101 SLBM W/O PWS ₹4,000



CLBM102
SLBM EB 250 MM
LENGTH OF SPOUT: 6.0"
HEIGHT OF AERATOR: 8.5"
₹5,000



CLBM103

SLBM EB 305 MM

LENGTH OF SPOUT: 6"

HEIGHT OF AERATOR: 10.7"

₹5,600



CLPC101
PILLAR COCK
₹1,900



CLPC102

PILLAR COCK EB 250 MM

LENGTH OF SPOUT: 4.9"

HEIGHT OF AERATOR: 7.75"

₹3,250



CLPC103

PILLAR COCK EB 305 MM

LENGTH OF SPOUT: 4.9"

HEIGHT OF AERATOR: 10"

₹3,500



CLBC101 BIB COCK WITH WF ₹1,800



CLBC102
BIB COCK 2-IN-1 WITH WF
₹2,250



CLAC101

ANGLE COCK WITH WF

₹1,400



CLSM101 SINK MIXER (WM) ₹4,900



CLSC101 SINK COCK (WM) ₹2,400



CLSC102 SINK COCK TM ₹2,800



CLCH101 CL CHBM ₹4,500



CLDV101U

UPPER SLCD REG & HF

COMPATIBLE WITH E224N

AND E224M

₹1,550



CLDV111U

UPPER SLCD REG &

HF PUSH TYPE

COMPATIBLE WITH B2DV201

AND B2DV202

₹1,900



CLDV102U

UPPER SLCD 3-INLET

COMPATIBLE WITH E224Q

₹1,550



CLDV112U

UPPER SLCD 3-INLET
PUSH TYPE

COMPATIBLE WITH B2DV302

₹1,800



CLDV103U

UPPER SLCD FOR BASIN SPOUT

COMPATIBLE WITH B2BD101

₹3,750



CLCC102U

UPPER SINGLE CON WITH B SPT

₹2,750



CLDV401U

UPPER 2 CONCELED WTH 4-WD

COMPATIBLE WITH E226

AND E226N

₹2,450



CLSP101
PLAIN SPOUT
₹1,650



CLSP102
BTS WITH BUTTON ATT
₹2,400



CLCC101U

UPPER CSC 15 & 20 MM

COMPATIBLE WITH B2CC101,
B2CC102 AND B2FC101

₹700



CLWM101 WM NON TSA SHOWER SOLD SEPARATELY ₹6,600



CLWM102 WM NON TSA ₹5,300



CLWM103 WM WPF OHS WITH BP & WF ₹6,800



CLWM104 WM 3-IN-1 WPF TS & OHS WITH BP ₹7,650



FAUCETS AND FITTINGS

ESS ESS

Proton | Deon | Primus | Primus Pro | New Echo | Echo* | Trend# | Robus* Amplus#* | Robus Pro# | Croma | Tarim

A brilliant range of bathroom fittings and accessories created with the idea of giving an affordable, convenient, and elegant bath experience.





High durability



Enhanced aesthetics



10 years unmatched warranty



Zero cost of servicing for parts under warranty

PROTON



PT-01
PILLAR COCK (FF)
₹1,300



PT-23

PILLAR COCK EXTENDED

LENGTH OF SPOUT: 4.64"

HEIGHT OF AERATOR: 10.88"

₹2,450



PT-02 BIB COCK (FF) ₹1,200



PT-06
BIB COCK LONG BODY WITH WF
₹1,500



PT-03C
BIB COCK 2-IN-1
WITH CARTRIDGE
₹1,900



PT-02A
BIB COCK GARDEN TYPE
₹1,350



PT-04A / PT-04
ANGLE COCK WITH/ W/O WF
₹910 / ₹870



PT-04B

ANGLE COCK 2-IN-1

WITH WF

₹1,450



PT-07 / PT-07A

CHBM W/O PWS WITH
450 MM/600 MM HOSE

₹3,250 / ₹3,500



PT-13 SINK COCK (WM) ₹1,950



PT-19* SINK COCK (TM) ₹2,420



PT-12
SINK MIXER (WM)
₹3,700



PT-26*
SL SINK MIXER SS (WM)
₹4,750



PT-21
SLBM W/O PWS WITH FP
₹4,000



PT-24
SLBM EXTENDED
W/O PWS WITH FP
₹5,600



PT-22
UPPER SLCD BASIN SPOUT
COMPATIBLE WITH B2BD101
₹3,350



PT-331P

UPPER SLCD HF & REG
40MM PUSH

COMPATIBLE WITH B2DV202

AND B2DV201N

₹1,550



PT-3310

UPPER SLCD 3-INLET PUSH
COMPATIBLE WITH B2DV302
₹1,700



PT-332

UPPER CSC (15 MM & 20 MM)

COMPATIBLE WITH B2CC101,
B2CC102, B2FC101

₹700



PT-08N / PT-28
WM WITH TSA WITH CARTRIDGE /
SL WALL MIXER WITH TSA
₹5,000 / ₹5,700



PT-09
WALL MIXER NON-TSA
₹4,050



PT-10N WM OHS WITH BP WF ₹5,100



PT-11N
WM 3-IN-1 WPF TS & OHS
WITH BP WF
₹5,700



PT-10NLBP

WM OHS WITH BP WF
WITH 7.5" BP & EXTD. LEG NUTS

₹5,200



PT-11NLBP

WM 3-IN-1 WPF TS & OHS
WITH 7.5" BP & EXTD. LEG NUTS

₹5,800

DEON



DE-01
PILLAR COCK (FF)
₹1,300



DE-23

PILLAR COCK EXTENDED

LENGTH OF SPOUT: 4.64"

HEIGHT OF AERATOR: 10.88"

₹2,450



DE-02BIB COCK (FF) **₹1,200**



DE-06
BIB COCK LONG BODY WITH WF
₹1,500



DE-03C
BIB COCK 2-IN-1
WITH CARTRIDGE
₹1,900



DE-02A
BIB COCK GARDEN TYPE
₹1,350



DE-04A / DE-04
ANGLE COCK WITH/ W/O WF
₹910 / ₹870



DE-04B

ANGLE COCK 2-IN-1 WITH WF
₹1,450



DE-07 / DE-07A CHBM W/O PWS WITH 450MM / 600MM HOSE ₹3,250 / ₹3,500



DE-13
SINK COCK (WM)
₹1,950
ALSO AVAILABLE
AS TABLE MOUNTED: DE-19
₹2,420



DE-12SINK MIXER (WM)
₹3,700



DE-27 / DE-26 SLSM SS TM / WM **₹4,750 / ₹4,750**



DE-21SLBM W/O PWS WITH FP
₹4,000



DE-24
SLBM EXTENDED
W/O PWS WITH FP
₹5,600



DE-332
UPPER CSC (15 MM & 20 MM)
COMPATIBLE WITH B2CC101,
B2CC102, B2FC101
₹700



DE-14PLAIN SPOUT **₹1,500**



DE-15 BUTTON SPOUT ₹2,070



DE-331P

UPPER SLCD HF & REG 40 MM PUSH

₹1,550

COMPATIBLE WITH B2DV202

& B2DV201N

TURN TYPE AVAILABLE

IN DE-331N ₹1,550



DE-3310

UPPER SLCD 3-INLET PUSH

₹1,700

COMPATIBLE WITH B2DV302

TURN TYPE AVAILABLE

IN DE-331M ₹1,700



DE-08N WM WITH TSA WITH CARTRIDGE ₹5,000



DE-09 / DE-28

WALL MIXER NON-TSA /
SL WALL MIXER WITH TSA

₹4,050 / ₹5,700



DE-10N WM OHS WITH BP WF ₹5,100



DE-11N
WM 3-IN-1 WPF TS & OHS
WITH CARTRIDGE
₹5,700



DE-10NLBP

WM OHS WITH BP WF
WITH 7.5" BP & EXTD. LEG NUTS

₹5,200



DE-11NLBP

WM 3-IN-1 WPF TS & OHS

WITH 7.5" BP & EXTD. LEG NUTS

₹5,800

PRIMUS



P-101 PILLAR COCK (FF) ₹990



P-101A

PILLAR COCK EXTENDED

₹2,300



P-103 / P-103B BIB COCK WITH / W/O WF ₹920 / ₹850



P-105 / P-105A

BIB COCK LONG BODY

WITH/ W/O WF

₹1,130 / ₹1,125



P-103A
BIB COCK 2-IN-1 WITH WF
₹1,500



P-141 / P-141A

BIB COCK GARDEN TYPE /
BIB COCK GARDEN TYPE W/O WF

₹1,100 / ₹1,050



P-112 / P-112B

ANGLE COCK WITH / W/O WF

₹670 / ₹650



P-112A

ANGLE COCK 2-IN-1 WITH WF
₹1,400



P-118 CHBM W/O PWS ₹2,800



P-113 / P-113A

SWAN NECK WITH CS
(LEFT) / (RIGHT)

₹1,675 / ₹1,675



P-114 SINK COCK (WM) ₹1,630



P-115* SINK COCK (TM) ₹1,780



P-127 SINK MIXER (WM) ₹2,980



P-119 SLBM W/O PWS ₹3,200



P-332
UPPER CSC (15 MM & 20 MM)
COMPATIBLE WITH B2CC101,
B2CC102, B2FC101
₹500



P-116
PLAIN SPOUT
₹1,150



P-117
BUTTON SPOUT
₹1,750



P-331U
UPPER SLCD BASIN SPOUT
COMPATIBLE WITH B2BD101
₹2,220



P-331P

UPPER SLCD HF & REG
40 MM PUSH

COMPATIBLE WITH B2DV202
& B2DV201N

₹1,100



P-3310
UPPER SLCD 3-INLET PUSH
COMPATIBLE WITH B2DV302
₹1,100



P-120 / P-121

WM TSA WITH CRUTCH /

WM NON-TSA

₹4,100 / ₹3,100



P-122 WM OHS WITH BP WF **₹4,250**



P-123
WM 3-IN-1 WPF TS
& OHS WITH BP
₹4,900



P-122LBP

WM WPF OHS
WITH 7.5" BP & EXTD LEG NUTS

₹4,350



P-123LBP

WM 3-IN-1 WPF TS & OHS
WITH 7.5" BP & EXTD LEG NUTS

₹5,000

PRIMUS PRO



PP-101
PILLAR COCK
₹1,100



PP-103
BIB COCK WITH WF
₹1,050



PP-103BBIB COCK W/O WF **₹1,000**



PP-105
LONG BODY BIB COCK WITH WF
₹1,200



PP-105A
LONG BODY BIB COCK W/O WF
₹1,190



PP-103ABIB COCK 2-IN-1 WITH WF **₹1,525**



PP-141
BIB COCK GARDEN TYPE
₹1,150



PP-112
ANGLE COCK WITH WF
₹670



PP-112B

ANGLE COCK W/O WF

₹650



PP-112A*

ANGLE COCK 2-IN-1 WITH WF

₹1,500



PP-114 SINK COCK (WM) ₹1,680



PP-127 SINK MIXER (WM) **₹3,300**



PP-119 SLBM ₹3,450



PP-332
UPPER CSC (15 MM & 20 MM)
COMPATIBLE WITH B2CC101,
B2CC102, B2FC101
₹575



PP-116
PLAIN SPOUT
₹1,250



PP-117
BUTTON SPOUT
₹1,850



PP-331U

UPPER SLCD BASIN SPOUT

COMPATIBLE WITH B2BD101

₹2,450



PP-3310

UPPER SLCD 3-INLET PUSH
COMPATIBLE WITH B2DV302
₹1,150



PP-331P

UPPER SLCD HF & REG
40 MM PUSH

COMPATIBLE WITH B2DV202
& B2DV201N

₹1,150



PP-122 WM OHS WITH BP WF ₹4,400



PP-123
WM 3-IN-1 WPF TS &
OHS WITH BP WF
₹5,100



PP-122LBP

WM WPF OHS
WITH 7.5" BP & EXTD LEG NUTS

₹4,500



PP-123LBP

WM 3-IN-1 WPF TS & OHS
WITH 7.5" BP & EXTD LEG NUTS

₹5,200

NEW ECHO



PILLAR COCK ₹1,150



NEC-01A PILLAR COCK EXTENDED ₹2,450



NEC-02 BIB COCK WITH WF ₹1,100



NEC-02B BIB COCK LONG BODY (FF) WITH WF ₹1,330



NEC-02H BIB COCK 2-IN-1 WITH WF ₹1,525



NEC-02D BIB COCK GARDEN TYPE ₹1,450



NEC-04* ANGLE COCK W/O WF ₹740



NEC-04A* ANGLE COCK WITH WF ₹780



NEC-07 CHBM W/O PWS WITH FP ₹3,500



NEC-13 SINK COCK WITH RSS & WF ₹1,770



NEC-13A SINK COCK (TM) ₹2,420



NEC-12 SINK MIXER (WM) ₹3,500



NEC-332 UPPER CSC (15 MM & 20 MM) COMPATIBLE WITH B2CC101, B2CC102, B2FC101 ₹650



NEC-11N WALL MIXER WITH TSA WITH CART ₹4,300



NEC-08 WALL MIXER NON-TSA ₹3,650



NEC-10N WM OHS WITH BP WF ₹4,400



NEC-09N WM 3-IN-1 WPFTS & OHS WITH BP WF ₹5,300



NEC-10NLBP WM WPF OHS WITH 7.5" BP & EXTD LEG NUTS ₹4,500



NEC-09NLBP WM 3-IN-1 WPF TS & OHS WITH 7.5" BP & EXTD LEG NUTS ₹5,400

ECHO*



FC-01* PILLAR COCK ₹1,150



EC-01A* PILLAR COCK EXTENDED ₹2,450



EC-02* BIB COCK WITH WF ₹1,100



EC-02B* BIB COCK LONG BODY (FF) WITH WF ₹1,250



EC-02H* BC 2-IN-1 WITH CARTRIDGE ₹1,525



EC-02F* BIB COCK GARDEN TYPE ₹1,450



EC-04* ANGLE COCK WITH WF ₹780



EC-04E* ANGLE COCK WITH WF ₹650



EC-04D ANGLE COCK W/O WF ₹600



EC-04F* ANGLE COCK 2-IN-1 WITH WF ₹1,450



EC-07* CHBM W/O PWS WITH FP ₹3,500



EC-13* SINK COCK WITH RSS & WF ₹1,770



EC-19* SINK COCK WITH RSS (TM) ₹2,420



EC-12* SM WITH SS (WM) ₹3,450



EC-12A* SINK MIXER SS TM ₹3,125



EC-332* UPPER CSC (15 MM & 20 MM) COMPATIBLE WITH B2CC101, B2CC102, B2FC101 ₹600



EC-17A* FLUSH COCK WITH EC HANDLE COMPATIBLE WITH E227, E222 AND B2FC101 ₹2,000



EC-11N* WALL MIXER WITH TSA WITH CART ₹4,150



EC-08* WALL MIXER NON-TSA ₹3,550



EC-10N* WM OHS WITH BP WF ₹4,400



EC-09N* WM 3-IN-1 WPF TS & OHS WITH BPWF WITH CART ₹5,000

TREND#



T-101 PILLAR COCK ₹1,300



T-103 BIB COCK W/O WF ₹1,050



T-103D BIB COCK WITH WF ₹1,150



T-105 / T-105A BIB COCK LONG BODY (FF) WITH/ W/O WF ₹1,300 / ₹1,250



T-105F BIB COCK 2-IN-1 WITH WF ₹1,575



T-141 BIB COCK GARDEN TYPE ₹1,350



T-112 ANGLE COCK ₹810



T-112A* ANGLE COCK LIGHT W/O WF ₹650



T-112B* ANGLE COCK LIGHT WITH WF ₹710



T-112H* ANGLE COCK 2-IN-1 CPFL ₹1,400



T-113B SWAN NECK WITH CS (LEFT) ₹2,000



T-113C SWAN NECK WITH CS (RIGHT) ₹2,000



T-118 CHBM W/O PWS ₹3,500



T-114 SINK COCK (WM) ₹1,970



T-127 SINK MIXER (WM) ₹3,600



T-332* UPPER CSC (15MM) UPPER PARTS FOR E221B & E221D ₹410



T-332C UPPER CSC SLIDING (15 MM & 20 MM) COMPATIBLE WITH B2CC101, B2CC102, B2FC101 ₹825



T-140 FLUSH COCK WITH LEVER ₹2,450



T-140U UPPER FLUSH COCK ₹970



T-120A WALL MIXER TSA WITH CARTRIDGE ₹5,050



T-121 WM NON-TSA ₹3,700



T-122B WM OHS WITH BP WF ₹4,900



T-123A WM 3-IN-1 WPF TS & OHS WITH BP WF ₹5,550



T-107A STOP COCK (FEMALE END) ₹990

ROBUS*



RO-101*
PILLAR COCK
₹990



RO-103* BIB COCK WITH WF ₹920



RO-103B* BIB COCK W/O WF ₹850



RO-105* LONG BODY BIB COCK WITH WF ₹1,050



RO-105A* LONG BODY BIB COCK W/O WF ₹1,000



RO-103A*
BIB COCK 2-IN-1 WITH WF
₹1,350



RO-141*
BIB COCK GARDEN TYPE
₹1,050



RO-141A*
BIB COCK GARDEN
TYPE W/O WF
₹900



RO-112
ANGLE COCK WITH WF
₹600



RO-112B

ANGLE COCK W/O WF

₹550



RO-112A*

ANGLE COCK 2-IN-1 WITH WF
₹1,400



RO-113* SWAN NECK WITH CS ₹1,625



RO-118* CHBM W/O PWS ₹2,700



RO-114* SINK COCK (WM) ₹1,550



RO-115* SINK COCK (TM) ₹1,780



RO-127* SINK MIXER (WM) ₹2,900



RO-332*

UPPER CSC (15&20MM)

SUITABLE FOR E221I, E221J

AND B2FC101

₹450



RO-120* WM TSA WITH CRUTCH ₹4,050



RO-121* WM NON-TSA ₹3,100



RO-122* WM OHS WITH BP WF ₹3,800



RO-123* WM 3-IN-1 WPF TS & OHS WITH BP WF ₹4,500



E-221I

BODY FOR CONCEALED STOP COCK
15 MM HALF TURN
₹870



E-221J

BODY FOR CONCEALED STOP COCK
20 MM HALF TURN

₹920

AMPLUS#*



AM-101* PILLAR COCK ₹990



AM-103* BIB COCK WITH WF ₹920



AM-103B* BIB COCK W/O WF ₹850



AM-105* BIB COCK LONG BODY W/O WF ₹1,050



AM-105A* BIB COCK LONG BODY W/O WF ₹1,000



AM-103A* BIB COCK 2-IN-1 WITH WF ₹1,350



AM-141* / AM-141A* BIB COCK GARDEN TYPE WITH / W/O WF ₹1,050 / ₹900



AM-112* / AM-112B* ANGLE COCK WITH / W/O WF ₹600 / ₹550



AM-112A* ANGLE COCK 2-IN-1 WITH WF ₹1,400



AM-113* SWAN NECK WITH CS ₹1,625



AM-113A* SWAN NECK WITH CS (RIGHT) ₹1,625



AM-118* CHBM W/O PWS ₹2,700



AM-114* SINK COCK (WM) ₹1,550



AM-115* SINK COCK (TM) ₹1,780



AM-127* SINK MIXER (WM) ₹2,900



AM-332* UPPER CSC 15 & 20MM SUITABLE FOR E221I, E221J AND B2FC101 ₹450



AM-332A* UPPER CSC SLIDING (15 MM & 20 MM) COMPATIBLE WITH B2CC101, B2CC102, B2FC101 ₹575



AM-120* WM TSA WITH CRUTCH ₹4,050



AM-121* WM NON-TSA ₹3,100



AM-122* WM OHS WITH BP WF ₹3,800



AM-123* WM 3-IN-1 WPF TS & OHS WITH BP ₹4,500



AM-107* STOP COCK (MALE END) ₹1,000



AM-107A* STOP COCK (FEMALE END) ₹950



E-221I BODY FOR CONCEALED STOP COCK 15 MM HALF TURN ₹870



E-221J BODY FOR CONCEALED STOP COCK 20 MM HALF TURN ₹920

ROBUS PRO#



RB-101
PILLAR COCK
₹990
ISI MARKED



RB-103
BIB COCK WITH WF
₹920
ISI MARKED



RB-103ABIB COCK 2-IN-1 WITH WF **₹1,425**



RB-103B

BIB COCK WITH W/O WF

₹850

ISI MARKED



RB-105
BIB COCK LONG BODY
W/O WF
₹1,100
ISI MARKED



RB-105A

BIB COCK LONG BODY

W/O WF

₹1,050

ISI MARKED



RB-103C BIB COCK 2-IN-1 W/O WF ₹1,350



RB-112

ANGLE COCK WITH WF

₹650

ISI MARKED



RB-112A

ANGLE COCK W/O WF

₹620

ISI MARKED



RB-118 CHBM W/O PWS ₹2,700



RB-114 SINK COCK WM ₹1,580



RB-122 WM OHS WITH BP WF ₹4,250 ISI MARKED



RB332 CSC 15 MM ₹1,225



RB333 CSC 20 MM ₹1,275

CROMA



C-201 PILLAR COCK (FF) ₹1,300



C-201B PILLAR COCK LONG NECK (FF) ₹1,900



C-202B BIB COCK WITH WF (FF) ₹1,200



C-202 BIB COCK W/O FLANGE (FF) ₹1,200



C-209* LONG BODY BIB COCK (FF) WF ₹1,510



C-209B* LONG BODY BIB COCK (FF) W/O WF ₹1,460



C-241* BIB COCK GARDEN TYPE ₹1,100



C-203A BIB COCK 2-IN-1 (MOHRA SYSTEM) ₹1,350



C-203G BIB COCK 2-IN-1 WITH CARTRIDGE ₹1,750



C-204E* ANGLE COCK WITH WALL FLANGE ₹1,000



C-204 ANGULAR STOP COCK W/O WF ₹980



C-204B* ANGLE COCK WITH LEVER HANDLE ₹950



C-204D ANGULAR STOP COCK 2-IN-1 WF ₹1,450



C-210 SWAN NECK TAP W/LHOK ₹2,420



C-211A CHBM W/O PWS WITH FP ₹3,500



C-220 SINK COCK (WM) ₹2,030



C-258 SINK COCK WITH SCS (TM) ₹1,920



C-259* SINK COCK WITH RESS (WM) ₹1,945



C-220B SINK COCK (WM) CASTED SPOUT ₹2,500



C-219 SINK MIXER (WM) ₹4,000



C-255 SM WITH SCS (TM) WITH CP & BN ₹3,750



C-270* SLBM W/O PWS WITH FP ₹4,500



C-332A UPPER CSC EH & RB BODY UPPER PARTS FOR B2CC101 AND B2CC102 ₹875



C-332*/C330 UPPER CSC (15MM & 20MM) COMPATIBLE WITH B2CC101, B2CC102, B2FC101 UPPER FLUSH COCK ₹700 / ₹800



C-331N* UPPER SLCD HIGH FLOW & REGULAR 40 MM COMPATIBLE WITH E224N ₹2,030



C-331P UPPER SLCD HF & REG 40MM PUSH COMPATIBLE WITH B2DV202 AND B2DV201 ₹2,030



C-222A CROMA PLAIN SPOUT ₹1,500



C-222* BTS WITH WF ₹1,770



C-214 WALL MIXER TSA ₹4,020



C-216D WM OHS WITH BP WF ₹5,100



C-218A WM 3-IN-1 WPF TS & OHS WITH BP WF ₹5,700



C-223* BTS WITH BUTTON ATT ₹2,550



C-253A* STOP COCK (FEMALE END) ₹825



C-253 STOP COCK (MALE END) ₹825

TARIM



PILLAR COCK ₹1,575



TM-153* PILLAR COCK EXTENDED ₹2,550 ALSO AVAILABLE WITH 7" SPT: TM-153A ₹3,100



TM-102 BIB COCK WITH WALL FLANGE ₹1,580



BIB COCK 2-IN-1 WITH WALL FLAN ₹2,250



TM-103A BIB COCK 2-IN-1 (MOHRA SYSTEM) ₹2,250



TM-104 ANGLE COCK WITH WF ₹1,170



TM-104C* ANGLE COCK 2-IN-1 ₹1,590



TM-109 SWAN NECK ₹2,900



TM-107A CHBM W/O PWS WITH FP ₹4,000



TM-117 SINK COCK WITH RSS & WF ₹2,250



TM-121 SINK COCK WITH RSS (TM) ₹2,575



TM-116 SINK MIXER WITH SS (WM) ₹4,650



TM-140 SM WITH ESS (TM) WITH CP ₹4,350



TM-148* SLBM EB W/O PWS WITH PIPE ₹4,245



TM-130A MINI SLBM W/O PWS ₹3,125



TM-332 UPPER CSC (15 MM & 20 MM) COMPATIBLE WITH B2CC101, B2CC102, B2FC101 ₹700



TM-119 BTS WITH WF ₹1,500



TM-120 BTS WITH BUTTON ATTACH ₹2,520



TM-331P UPPER SLCD HF & REG 40 MM PUSH COMPATIBLE WITH B2DV202 & B2DV201N ₹1,550

TURN TYPE AVAILABLE IN: TM-331N

₹1,550



TM-3310* UPPER SLCD 3-INLET PUSH ₹1,700 COMPATIBLE WITH B2DV302 TURN TYPE AVAILABLE IN TM-331M **₹1,700**



TM-331C UPPER SLCD (OHS) UPPER PARTS FOR E224B ₹1,810



TM-112 WM WITH TSA SHOWER SOLD SEPERATELY ₹6,250



TM-115 WM OHS WITH BP WF ₹6,450



TM-126 WM 3-IN-1 WPFTS & OHS WITH BP WF ₹6,700



TM-333 UPPER FLUSH COCK ₹825







BATHSENSE KITCHEN SINKS



Quartz



Stain resistant



Scratch proof



Germ Free



Elegant finish



5 years warranty



Easy to clean





Stain resistant



Rust free



Advanced sound absorption



25 Years Warranty



1 mm Thickness



SS 304







Anti Rust



Edges



ISI Marked Product



Advanced Sound
Absorption



25 Years Warranty



1 mm Thickness



SS 304

DEEP DRAWN



SM24188 SINK 24X18X8 - MATTE ₹6,100



SM16188* SINK 16X18X8 - MATTE ₹5,100



SM21188 SINK 21X18X8 - MATTE ₹5,600



SM24189 SINK 24X18X9 - MATTE ₹6,500



SM21189 SINK 21X18X9 - MATTE ₹6,000



SM16189 SINK 16X18X9 - MATTE ₹5,500



DBM37188 DOUBLE BOWL 37X18X8 - MATTE ₹11,500



DRM37188 DRAINBOARD 37X18X8 - MATTE ₹9,000



DBM45208 DOUBLE BOWL 45X20X8 - MATTE ₹15,500



SG24188 SINK 24X18X8 - GLOSSY ₹5,900



SG16188 SINK 16X18X8 - GLOSSY ₹4,900



SG21188 SINK 21X18X8 - GLOSSY ₹5,400



SG24189 SINK 24X18X9 - GLOSSY ₹6,300



SG21189 SINK 21X18X9 - GLOSSY ₹5,800



SG16189 SINK 16X18X9 - GLOSSY ₹5,300



DBG37188 DOUBLE BOWL 37X18X8 - GLOSSY : DRAINBOARD 37X18X8 - GLOSSY : DOUBLE BOWL 45X20X8 -GLOSSY ₹11,000



DRG37188 ₹8,500



DBG45208 ₹15,000

HAND MADE



HSB21189 21X18X9 MATTE ₹8,500



HSB24189 24X18X9 MATTE ₹9,000



HDB37189* 37X18X9 DOUBLE BOWL - MATTE ₹16,500



HDB45209 45X20X9 DOUBLE BOWL - MATTE ₹19,600



HSB21189T 21X18X9 MATTE WITH TAP HOLE ₹8,500



HSB24189T 24X18X9 MATTE WITH TAP HOLE ₹9,000



HDB37189T 37X18X9 DOUBLE BOWL MATTE WITH TAP HOLE ₹16,500



HDB45209T 45X20X9 DOUBLE BOWL MATTE WITH TAP HOLE ₹19,600

QUARTZ





QS24188A
SINGLE BOWL 24X18X8
BLACK
₹9,200



QS24188B
SINGLE BOWL 24X18X8
BEIGE
₹8,800



QS24188C
SINGLE BOWL 24X18X8
BROWN
₹8,800



QS24188D
SINGLE BOWL 24X18X8
GREY
₹8,800



QS24209AT
SINGLE BOWL 24X20X9
BLACK WITH TAP HOLE
₹10,500



QD45209A

DOUBLE BOWL 45X20X9


BLACK
₹19,900



SENSORS

Bathsense

Apart from comfort, intelligent hands-free solutions make bathrooms cleaner and help conserve water and material. Because you don't have to touch them with your hands, they give you the safest, most hygienic and worry-free experience keeping you protected against germs and viruses.





Infrared SensorsSensing distance

up to 6 inches



Saves Water

Conserves more than ordinary taps



Sleek Design

Designs that blend with the aesthetics of the bathroom



Dual Sensors

Enabled with side and bottom sensor



Low Voltage Alarm

Indicates when batteries need to be changed and come with a life of 60,000 cycles



Anti-Interference

No interference if multiple sets working at same time/other electrical appliances



Auto Cut-off

Shuts off when water flows for more than 60 seconds



Shock Resistant

Provides protection against electric shocks for your safety

SENSORS*



BATHSENSE

BSSF102*

SENSOR FAUCET
TABLE-MOUNTED

₹7,500



BATHSENSE

BSSF104*

SENSOR FAUCET
TABLE-MOUNTED

₹8,500



BATHSENSE
BSSF105*

TALL BODY SENSOR TAP
₹10,500



BATHSENSE
RESF101*
SENSOR BASIN TAP
₹7,500



BATHSENSE
RESF103*
SENSOR BASIN TAP
₹8,500



BATHSENSE
BSSE101*
BS SENSOR AERATOR
₹4,500



BATHSENSE

BSSF202*

SENSOR TAP WM

₹10,500



BATHSENSE **BSSF201***SENSOR FAUCET WM

SENSOR ON SPOUT

₹6,500




BATHSENSE
BSSF301*
WALL-MOUNTED ST
SENSOR ON SPOUT
₹11,000




ROYALE
RLASD101
SENSOR LIQUID
SOAP DISPENSER
₹6,000



TIMELESS
SNU-25-X*
BP SNU CONCEALED SENSOR
- URINAL
₹8,500





SHOWERS

Bathsense | Ess Ess

ADiscover our beautiful and functionally efficient collection of hand-picked showers that won't just give you an indulgent and complete showering experience but also shower you with compliments.





Wide range of unique designs



Showers that auto-clean when water flow is turned off



Multiple flow options

BATHSENSE SHOWERS



RSTS202 5" HAND SHOWER ROUND WHITE GOLD ₹5,300



RSRF701 9" RAINFALL SHOWER ROUND GOLD ₹7,500



RSRF702 9" RAINFALL SHOWER SQUARE GOLD ₹8,000



RSTS201 5" HAND SHOWER ROUND WHITE CHROME ₹3,100



RSTS301 5" HAND SHOWER HALO WITH SPRAY FLOW ₹4,250



RSRF301 OHS HALO WITH SPRAY FLOW WITH ARM ₹8,000



RSTS101 5" HAND SHOWER ROUND 3D SPRAY ₹2,400



RSRF101 8" RAINFALL SHOWER ROUND 3D SPRAY W/0 ARM ₹3,500



RSOH101 4" RAINFALL SHOWER ROUND 3D SPRAY W/O ARM ₹1,800



RSRF111* 10" x 7" RAINFALL SHOWER SQUARE 3D SPRAY W/O AR ₹2,600



RSOH105* 3F OPENABLE OHS W/O ARM ₹2,100



RSOH104 4.5" OVERHEAD SHOWER ROUND 3F W/O ARM ₹2,100



RSTS104 4.5" HAND SHOWER ROUND 3F ₹2,400



RSOH102* 4" OVERHEAD SHOWER SQUARE WHITE 2F W/O ARM ₹1,900



RSTS102* 4" HAND SHOWER SQUARE 2F WHITE ₹2,400



RSOH103* 2F OHS W/O ARM ₹2,100



RSTS103 5" HAND SHOWER ROUND 2F ₹2,400



RSRF421* 8" RAINFALL SHOWER ROUND WITH DOUBLE JETS ₹4,500



RSRF422* 10" RAINFALL SHOWER ROUND WITH DOUBLE JETS ₹6,500



RSRF423 14" RAINFALL SHOWER ROUND WITH DOUBLE JETS ₹10,000



RSSA715 15" RAINFALL SHOWER ROUND GOLD WITH ARM ₹1,700



RSSA725 15" RAINFALL SHOWER SQUARE GOLD WITH ARM ₹3,200



BHRF102 11.5*8" SELF CLEANING RAINFALL SHOWER SQUARE ₹3,400



BHRF101 9" SELF CLEANING RAINFALL SHOWER ROUND ₹2,900



BHTS102 RECTANGULAR SELF CLEANING HAND SHOWER ₹2,300



BHTS101
4.5 " SELF CLEANING HAND SHOWER
₹2,100



BHOH101
4.5 INCH SELF CLEAN OHS
₹1,800



BSBJ202

BATHSENSE BODY JET
BRASS SQUARE

₹6,000



BSBJ201
4.7" BRASS BODY
JET ROUND
₹6,000



BSBJ301 4" ABS BODY JET SQUARE ₹2,100



BSBJ402*
2" BRASS BODY
SHOWER SQUARE 2F
₹4,500



BSBJ401
2" BRASS BODY
SHOWER ROUND 2F
₹4,500



BSCS101
20" SS CEILING
SHOWER SQUARE 2F
₹40,000



BSCS103

27.5" X 15" OASIS CEILING
SHOWER WITH MOOD
LIGHTINGMOOD SQUARE 3F

₹1,00,000



BSBJ501 5" BODY JET SQUARE ₹6,000



BSBJ601 3"BODY JET SQUARE ₹7,500

ESSESS SHOWERS



RF-201
4" RAINFALL SHOWER ROUND
W/O ARM (SS)
₹1,200



RF-202
4" RAINFALL SHOWER SQUARE
W/O ARM (SS)
₹1,300



RF-203
6" RAINFALL SHOWER ROUND
W/O ARM (SS)
₹1,650



RF-204
6" RAINFALL SHOWER SQUARE
W/O ARM (SS)
₹2,000



RF-205
8" RAINFALL SHOWER ROUND
W/O ARM (SS)
₹2,600



RF-206 8" RAINFALL SHOWER SQUARE W/O ARM (SS) ₹3,000



RF-207*

10" RAINFALL SHOWER ROUND

W/O ARM (SS)

₹4,000



RF-208

10" RAINFALL SHOWER SQUARE

W/O ARM (SS)

₹5,000



RF-209*
12" RAINFALL SHOWER ROUND
W/O ARM (SS)
₹6,500



RF-211


16" RAINFALL SHOWER ROUND

W/O ARM (SS)

₹9,000



RF-105S* 8" RAINFALL SHOWER ROUND W/O ARM (ABS) ₹1,650



RF-210 12" RAINFALL SHOWER SQUARE W/O ARM (SS) ₹7,000



RF-212 16" RAINFALL SHOWER SQUARE W/O ARM (SS) ₹11,000



RF-106S 8" RAINFALL SHOWER SQUARE W/O ARM (ABS) ₹2,000



RF-221* 5" RAINFALL SHOWER OVAL W/O ARM (SS) ₹1,200



RF-222* 7" RAINFALL SHOWER OVAL W/O ARM (SS) ₹1,650



RF-223* 10" RAINFALL SHOWER OVAL W/O ARM (SS) ₹2,600



RF-224 12" RAINFALL SHOWER OVAL W/O ARM (SS) ₹4,000



OH-207S 5" ABS SHOWER SQUARE WITH ARM & FLANGE ₹1,650



OH-207R 5" ABS SHOWER ROUND WITH ARM & FLANGE ₹1,600



OH-110S 4.5" ABS SHOWER SQUARE 2F W/O ARM ₹1,100



OH-201 4" ABS SHOWER ROUND 3F W/O ARM ₹840



OH-202N 4" ABS SHOWER ROUND WITH ARM & FLANGE ₹1,380



OH-203 4" ABS SHOWER ROUND 3F W/O ARM ₹980



OH-204 4" ABS SHOWER ROUND 5F W/O ARM ₹1,350



OH-101S 3" ABS SHOWER W/O ARM ₹980



OH-104S 3" ABS SHOWER ROUND 3F WITH ARM & FLANGE ₹1,100



OH-107N 3" ABS SHOWER ROUND WITH ARM & FLANGE ₹1,350



OH-108A 3" ABS SHOWER WITH ARM & FLANGE ₹1,350



OH-112A 2.5" ABS SHOWER WITH ARM & FLANGE ₹1,100



HS-206* 4.5" HS ROUND WITH 1.5 M FLEX TUBE & HOOK ₹1,450



HS-201 4" HS ROUND 3F WITH 1.5 M FLEX TUBE & HOOK ₹1,600



HS-202 4" HS ROUND WITH 1.5 M FLEX TUBE & HOOK ₹1,600



HS-203 4" HS ROUND 3F WITH 1.5 M FLEX TUBE & HOOK ₹1,700



HS-204 4" HS ROUND 5F WITH 1.5 M FLEX TUBE & HOOK ₹1,800



HS-205
3.5" HS SQUARE WITH 1.5 M
FLEX TUBE & HOOK
₹1,700



EA-16
2" HS SQUARE WITH 1.5 M
FLEX TUBE & HOOK
₹2,200



HS-207
4" HS ROUND 3F EASY CLICK
WITH 1.5 M TUBE & HOOK
₹3,250



HS-208
4" HS ROUND 3F EASY CLICK
WITH 1.5 M TUBE & HOOK
₹3,250



HS-101
3.5" HS ROUND WITH 1.5 M
FLEX TUBE & HOOK
₹1,600



HS-102 3" HS ROUND WITH 1.5 M FLEX TUBE & HOOK ₹1,700



HS-107
3.5" HS ROUND WITH 1.5 M
FLEX TUBE & HOOK
₹1,500



HS-108
3" HS ROUND WITH 1.5 M
FLEX TUBE & HOOK
₹1,800



HS-110
4.5" HS ROUNF 2F WITH 1.5 M
FLEX TUBE & HOOK
₹1,800



SA105N 15" RFS ARM ROUND **₹1,425**



SA107N 18" RFS ARM ROUND **₹1,750**



SA109N 24" RFS ARM ROUND ₹2,500



SA106N 15" RFS ARM SQUARE ₹2,000



SA108N 18" RFS ARM SQUARE ₹2,200



SA110N 24" RFS ARM SQUARE ₹3,200



SA101 EC SHOWER ARM ₹660




SA111
ECO LITE SHOWER ARM WITH FLANGE
₹500



SA102N SHOWER ARM SET 9" ROUND ₹880



SA103N SHOWER ARM SET 12" ROUND ₹1,150



ESSENTIALS AND ACCESSORIES

Bathsense | Ess Ess

Other allied products which complete your bathroom like accessories and health faucets, deliver great functionality while taking the décor quotient up a notch. What's inside is equally important as what's on the outside. The concealed elements are critical to have a great experience and we ensure that the best components are utilised to ensure you get a flawless performance each time.





Common diverter body, compatible with wide range of uppers



Wide range of accessories



Concealed bodies with 10+ years* warranty



Best-in-class diverter bodies

HEALTH **FAUCETS**



C232N PURA NXT HEALTH FAUCET WITH RUB-IT CLEAN FEATURE ₹1,400



C232V AEON RUB-IT HF WITH PIPE AND HOOK ₹1,050



C232R BROOK RUB-IT HF WITH PIPE AND HOOK ₹1,050



C232Y PURA LITE HF WITH PIPE & HOOK ₹1,100



C232X FOMA LITE HF WITH PIPE & HOOK ₹850





C231* 5"/7" BT CASTED HEAVY PIPE ₹1,800



C231M 5"/12" BT LITE ₹1,750



C231L 5"/10" BT LITE ₹1,700

BOTTLE TRAPS



C231K

5"/7" BT LITE

₹1,650

EN40 EXTENSION NIPPLE 4" ₹360



EN30 EXTENSION NIPPLE 3" ₹275



EN25 EXTENSION NIPPLE 2.5" ₹180



EN20 EXTENSION NIPPLE 2" ₹150

EXTENSION NIPPLES



EN15 EXTENSION NIPPLE 1.5" ₹110



EN10 EXTENSION NIPPLE 1" ₹75



C230B 3" WASTE COUPLING HEAVY FULL THREADED ₹500



C230C 3" WASTE COUPLING LIGHT FULL THREADED ₹400



C230D 3" WASTE COUPLING HEAVY HALF THREADED ₹500



C230H 3" WASTE COUPLING LIGHT HALF THREADED ₹400

WASTE COUPLING



C230K 3" WASTE COUPLING POP UP ₹800



C230* WASTE COUPLING 1.25 (HT) ₹420



C230J* WASTE COUPLING 1.25 (HT) (NEW) ₹400



C230L 6" WASTE COUPLING FULL THREADED ₹750



C230M



7" POP UP WASTE COUPLING ₹1,300

SQRH101 ROBE HOOK

₹950





SQTP101* TOILET PAPER HOLDER ₹2,400



SQTW101* SINGLE TOWEL RAIL ₹3,200



SQTW102 DOUBLE TOWEL RAIL ₹3,200

ACCESSORIES

SQUARE

ACCESSORIES SQUARE



SQSD101* SOAP DISH ₹2,100



SQTW201* TOWEL RING ₹2,650



SQTW401* TOWEL BRACKET ₹6,650



SQTH101* TUMBLER HOLDER ₹1,850



HXTP201* TOILET PAPER HOLDER WITH COVER ₹2,400



HXTW101* TOILET PAPER HOLDER WITH COVER ₹3,200



HXTW102 DOUBLE TOWEL RAIL ₹3,200



HXSD101* SOAP DISH ₹2,200

ACCESSORIES HEX

DIAMOND



HXRH101* ROBE HOOK ₹950



HXTH101* TUMBLER HOLDER ₹1,850



HXTW501* TOWEL BRACKET ₹2,650



HXTW401* TOWEL BRACKET ₹6,650



HXTP101* TOILET PAPER HOLDER ₹2,400





DMRH101 ROBE HOOK ₹950



DMTP201* TOILET PAPER HOLDER ₹2,400



DMTW102* DOUBLE TOWEL RAIL ₹3,200



DMSD101* SOAP DISH ₹2,200

ACCESSORIES DIAMOND



DMTW501* TOWEL RING ₹2,650



DMTW401* TOWEL BRACKET ₹6,650



DMTH101* TUMBLER HOLDER ₹1,850



DMTW101* SINGLE TOWEL RAIL ₹3,200

ACCESSORIES PEARL



PERH101N* ROBE HOOK (NEW) ₹950



PETW201* TOWEL RING ₹2,650



PETW102 DOUBLE TOWEL RAIL ₹3,200



PESD101* SOAP DISH ₹2,200

ACCESSORIES PEARL



PETP101N* TOILET PAPER HOLDER (NEW) ₹2,400



PETW401* TOWEL BRACKET ₹6,650



PETH101* TUMBLER HOLDER ₹1,850



PETW101* SINGLE TOWEL RAIL ₹3,200

ACCESSORIES



S1TW401 TOWEL RACK 24" ₹4,500



S1RH101 4-WAY ROBE HOOK ₹875



S1TW101 TOWEL ROD 24" ₹1,750



S1SD101 SOAP DISH ₹1,000

INVICTUS



S1TH101 TUMBLER HOLDER ₹1,050



S1LS101 LIQUID SOAP DISPENSER ₹1,630



S1TW201 TOWEL RING ₹1,050



S1TP101 TOILET PAPER HOLDER WITH LID ₹1,350



S2TW401TOWEL RAIL 24"
₹**7,050**



S2TW101 TOWEL ROD 24" ₹2,300



S2CS101

CORNER SHELF 12X12

₹1,800



S2SD101 SOAP DISH ₹1,550

ACCESSORIES MYSTIC



S2TH101 TUMBLER HOLDER ₹1,550



S2TP101
TOILET PAPER HOLDER
₹2,000



S2TW201 TOWEL RING ₹1,300



AC104
TUMBLER HOLDER/BP
STAND
₹925

AC101 TOWEL RAIL (61 CM)

AC102 TOWEL RING ₹1,100



AC103 NG SOAP DISH ₹950

ACCESSORIES CROMA



₹2,030

AC105 ROBE HOOK (2 WAY) ₹650



AC106
TOILET PAPER HOLDER
₹1,425



AC107
GLASS/ACRYLIC SHELF
(56CMX13CM)
₹2,350



AC108
TOWEL BRACKET (61 CM)
₹4,130

ACCESSORIES TARIM



AC301
TOWEL RAIL (61 CM)
₹2,080



AC302 TOWEL RING ₹1,600



AC303 SOAP DISH ₹1,315



AC304
TUMBLER HOLDER
₹1,350



ROBE HOOK ₹850



TOILET PAPER HOLDER ₹1,315



GLASS/ACR. SHELF (46CMX13 CM) ₹2,750



TOWEL BRACKET (61 CM) ₹4,755

ACCESSORIES TARIM



AC309 GRAB BAR (21 CM) ₹2,000





AC702 TOWEL RING ₹840



AC703 SOAP DISH ₹710



AC704 TUMBLER HOLDER ₹700

ACCESSORIES DEON



AC701

TOWEL RAIL 61CMS

₹1,030

AC705 ROBE HOOK ₹380



AC706 TOILET PAPER HOLDER ₹830



AC708 TOWEL BRACKET (61CMS) ₹3,845

OTHER ACCESSORIES



LUXURY SLIDE RAIL ₹1,410



MANUAL SOAP DISPENSER ₹3,300

PULL DOWN KITCHEN FAUCETS



KFSM404 SL PULL-DOWN SINK MIXER ₹14,500



KFSM101 SL PULL-OUT SINK MIXER WITH FLEXIBLE HOSE ₹10,000



KFSM405 SL PULL-OUT SINK MIXER ₹8,250

SURGICAL SERIES / LAB TAPS



IR18 PILLAR COCK ELBOW ACTION ₹2,900



IR19 BIB COCK ELBOW ACTION ₹2,550



IR22 SL SURGICAL BM W/O PWS WITH FH ₹5,000



IR23 SLSSM WITH SWG SPOUT ₹7,000

AUTO-CLOSE TAPS



ATC01N AUTO-CLOSE PILLAR COCK ₹2,600



ATC02N AUTO-CLOSE BIB COCK ₹3,000

HIGH PERFORMANCE DIVERTER BODY





BETTER FLOW Use of European Technology . cartridge results in better flow.



SMOOTH MOVEMENT Smooth cartridge mechanism enables easy handle movement.



SMART TIPTON **MECHANISM** Works at pressures as low as 0.5 bar without any hassle.



AUTO-SWITCH Switches to spout mode when water is switched off to avoid accidents.



DESIGN **ADAPTABILITY** Same diverter body can be used for more than 20 uppers of ESSESS & Bathsense.

CONCEALED **BODIES**



B2DV202 BODY SLCD 40 MM HIGH FLOW PUSH ₹3,850



B2DV201N BODY SLCD 40 MM **REGULAR PUSH** ₹3,050



B2DV302 BODY SLCD 40 MM 3-INLET PUSH ₹3,750



B2BD101 BODY SLCD 40 MM **BASIN SPOUT** ₹3,100



B2DV203
BODY SLCD 40 MM
NON THERMO
₹6,000



E224Q
BODY SLCD 40 MM
3-INLET TURN
₹3,750



E224M BODY SLCD 40 MM REGULAR TURN ₹3,000



E224N
BODY SLCD 40 MM
HIGH FLOW TURN
₹3,750



E224B*
BODY SLCD OHS
₹2,500



E226N
TWO CON 4-WAY DIV SET
BODY ONLY (NEW)
₹4,750



GRDV202 (GOLD) BODY SLCD GOLD RUSH ₹5,300



PGDV202

BODY SLCD PEARL GLORY

₹4,250

CONCEALED BODIES



B2CC101 BOSY CSC 15 MM ₹870



B2CC102 BOSY CSC 20 MM ₹920



B2FC101 BODY FLUSH COCK ₹1,600



B2B\$101

BODY SINGLE CON
BASIN SPT

₹1,100



B2FV101BODY FV 1.25"
₹3,050



B2FV102 BODY FV 1.5" ₹3,050



B2VS101 FV SLEEVE KIT ₹500



DIDV202*
BODY SLCD DIMANTA
₹4,250

E221 / E221ABODY CSC 15 MM / 20 MM **₹645 / 695**

E222 BODY FLUSH COCK ₹1,150

ROBUST FLUSH VALVE BODIES







LEAK-FREE UNDER HIGH PRESSURE



10-YEAR WARRANTY ON SERVICING & SPARES





BODY & UPPER SOLD SEPARATELY



BRASS CHECK NUT



SS304 PISTON



B2FV101 BODY FV 1.25" ₹3,050



B2FV102 BODY FV 1.5" ₹3,050



B2VS101 FV SLEEVE KIT ₹500



E330I UPPER SINGLE FV SQUARE ₹800

FLUSH VALVES



E330F UPPER DUAL FV ROUND ₹950



E330J UPPER DUAL FV SQUARE ₹900



E330E UPPER SINGLE FV ROUND ₹850



E251 CFV WITH PUSH BUTTON ₹3,300



E251C-RAIL DUAL FV WITH RND PLATE (RAIL) ₹4,000



E330A* UPPER FV (ROUND PLATE) ₹1,440



E330B* UPPER DUAL FV WITH (ROUND PLATE) ₹1,800



E330C* UPPER DUAL FV WITH (SQR PLATE) ₹1,995



BHAC101 BUTTON ANGLE VALVE ₹1,400



REAC102 ROYALE SQUARE AC CPFL ₹1,000



REAC101 ROYALE ROUND AC CPFL ₹650



B2AC101 PROJECT ANGLE COCK W/O WF ₹600

OTHER **PRODUCTS**



B2AC102 PROJECT ANGLE COCK WITH WF ₹500



RO-112 ANGLE COCK WITH WF ₹600



RO-112B ANGLE COCK W/O WF ₹550

B2CH112 PVC CONNECTION HOSE - 12" ₹170

B2CH118 PVC CONNECTION HOSE - 18" ₹180



B2CH212 SS 304 CONNECTION HOSE - 12" ₹200



B2CH218 SS 304 CONNECTION HOSE - 18" ₹210



B2CH224 SS 304 CONNECTION HOSE - 24" ₹230



B2CH124 PVC CONNECTION HOSE - 24" ₹190



BSW0101 WALL OUTLET ₹800



BSW0101 WALL OUTLET ₹800



SANITARY WARE COLLECTION

Wall-hung Closets | Coupled Closets | One-piece Closets | EWC & Orissa Pans
Table-top Basins | Wall-mounted Basins | Pedestrals | Under-counter Basins
Top-counter Basins | Corner Basins | Integrated One-piece Basins
Glossy Black Sanware & Ivory Sanware

An eclectic collection of gorgeous wash basins and water closets that seamlessly combine comfort, hygiene, design and technology with assurance of durability.

HD - Heavy-duty seat cover for durability and comfort

UF - Urea formaldehyde seat cover with UV protection and anti-bacterial properties





6D FlushingSix Directional
Strong Flush Cleaning



4D Flushing Four Directional Strong Flush Cleaning



Tornado Flushing Powerful and Efficient Flushing Operation



Siphonic Flushing Powerful and Quiet Flushing Operation



RimlesssRimless Design that is easier to clean giving extra hygiene



Blind Installation Hidden fixation system with seamless design



UF Soft-close Seat Cover Germ Free 360 -Anti-Bacterial, Soft Close, High Durability



High Density Seat Cover Soft Close, High Durability



Built In Jet



Allen Key Bolts Inside



Thin Rim Table Top Basin



Dual FlushEfficient Dual Flush button
for water-saving toilets.
Available 4/8 Litre & 5/10 Litre

WALL-HUNG CLOSETS



WH-96-P* | ₹19,000 575X360X360







WH-81-P | ₹19,000 530X360X350









WH-82-P | ₹19,000 550X360X360











WH-83-P | ₹19,000 535X360X360











WH-84-P | ₹19,000 535X360X360











WH-97-P* | ₹18,000 605X390X380







WH-94-P | ₹18,000







WH-90-P | ₹17,000





WH-91-P | ₹16,000









WH-92-P | ₹14,500 520X365X360







WH-40-UF | ₹14,500 480X345X360 COMPATIBLE ALLEN KEY BOLTS: AB-01-X | ₹900







WH-39-UF | ₹13,000 470X365X370
COMPATIBLE ALLEN KEY BOLTS: AB-01-X | ₹900







WH-36-P | ₹13,000 500X340X370 COMPATIBLE ALLEN KEY AB-01-X | ₹900











WH-40-P | ₹13,000 480X345X360 COMPATIBLE ALLEN KEY BOLTS: AB-01-X | ₹900





WH-31-PJ | ₹11,500 P TRAP AND IN-BUILT JET - 540X355X380 RB-02-X | ₹900







WH-53-P | ₹13,000 530X365X345

















WH-35-P | ₹11,500 480X330X350 COMPATIBLE ALLEN KEY BOLTS: AB-01-X | ₹900









WH-27-P | ₹13,000

545X350X355 RB-02-X | ₹900



WH-39-P* | ₹11,500 470X365X370 COMPATIBLE ALLEN KEY BOLTS: AB-01-X | ₹900







WH-29-UF | ₹10,000 490X350X360
COMPATIBLE RACK BOLTS RB-02-X | ₹900







WH-32-UF | ₹10,000 520X365X365 COMPATIBLE RACK BOLTS: RB-02-X | ₹900





WH-31-P | ₹9,000 540X355X380 COMPATIBLE RACK BO RB-02-X | ₹900







WH-51-UF | ₹9,000 495X360X360 COMPATIBLE PACKS RB-02-X | ₹900





WH-24-P | ₹9,000 490X360X380 COMPATIBLE RACK BO RB-02-X | ₹900





WH-52-P | ₹9,000 530X355X365 RB-02-X | ₹900







WH-32-P | ₹8,500 520X365X365 COMPATIBLE RACK BOLTS RB-02-X | ₹900







WH-29-P | ₹8,500 490X350X360
COMPATIBLE RACK BOLTS: RB-02-X | ₹900







WH-42-P | ₹8,500 520X360X345
COMPATIBLE RACK BOLTS RB-02-X | ₹900







WH-37-P | ₹8,500 505X370X365 COMPATIBLE ALLEN KEY BOLTS: AB-01-X | ₹900







WH-25-P | ₹8,500 490X360X360 COMPATIBLE RACK BOLTS: RB-02-X | ₹900





WH-23-P | ₹7,500 540X360X375 COMPATIBLE RACK BO RB-02-X | ₹900



WH-51-P | ₹7,500 495X360X360 COMPATIBLE RACK BO RB-02-X | ₹900





WH-22-P | ₹6,500 480X365X350
COMPATIBLE RACK BOLTS RB-02-X | ₹900





WH-33-P | ₹6,500 520X360X370
COMPATIBLE RACK BOLTS: RB-02-X | ₹900



WH-26-P | ₹5,400 490X350X375
COMPATIBLE RACK BOLTS: RB-02-X | ₹900



WH-19-P | ₹5,400 495X360X330
COMPATIBLE RACK BOLTS: RB-02-X | ₹900



WH-19-PG | ₹5,400 495X350X340
COMPATIBLE RACK BOLTS: RB-02-X | ₹900



WH-26-CS | ₹4,600 490X350X375
COMPATIBLE RACK BOLTS RB-02-X | ₹900 SC-21-X | ₹600

COUPLED CLOSETS



CC-03-S* | ₹7,000 FLOOR-MOUNTED COUPLED CLOSET S TRAP - 230 MM

CCT-03-X | ₹2,900 CERAMIC TANK - 370X660X800



EX-23-P | ₹6,750 EXTENDED WALL-MOUNTED CLOSET CT-23-X | ₹4,250 CERAMIC TANK - 340X665X720




EX-22-P | ₹6,250 EXTENDED WALL-MOUNTED CLOSET CT-22-X | ₹4,250 CERAMIC TANK - 360X620X780



CC-03-P* | ₹6,000 FLOOR-MOUNTED COUPLED CLOSET P TRAP

CCT-03-X | ₹2,900 CERAMIC TANK - 370X660X800

ONE-PIECE CLOSETS





OP-81-S | ₹19,000 STRAP - 225 MM OP-82-S | ₹19,000 STRAP - 300 MM 700X390X770











OP-28-S | ₹17,500 S TRAP - 230 MM 700X380X740









OP-28-SR* | ₹17,500 S TRAP - 225 MM 700X370X730











OP-62-UF | ₹17,000 STRAP - 225 MM 630X355X740











OP-66-UF | ₹17,000 STRAP-225 MM 645X367X730











OP-94-S | ₹15,500 STRAP-200 MM 660X365X750











OP-29-S | ₹15,500 STRAP-300MM 700X380X740









OP-29-SR | ₹15,500 STRAP-300 MM 700X370X730









OP-62-S | ₹15,500 S TRAP - 225 MM 630X355X740











OP-66-S | ₹15,500 STRAP-225 MM 645X367X730











OP-93-S | ₹14,500 STRAP-225 MM 660X365X750











OP-24-S* | ₹14,500 STRAP-220 MM 670X350X710



OP-30-S | ₹14,500 STRAP-225 MM 660X360X760





OP-35-S | ₹14,500 S TRAP - 220 MM 670X355X725







OP-57-S | ₹14,500 STRAP-300MM 685X365X760







OP-17-UF | ₹13,750 S TRAP - 225 MM 670X380X730





OP-19-UF | ₹12,500 STRAP-225 MM 660X355X750





OP-25-S / OP-25-P | ₹12,250 STRAP-220 MM PTRAP-690X360X730



OP-12-S | ₹12,250 STRAP-220 MM 700X370X755







OP-51-S | ₹12,250 STRAP-300MM 700X370X755







OP-55-S | ₹12,250 STRAP-300 MM 670X355X725







OP-58-S | ₹12,250 STRAP- 300 MM 670X365X747







OP-59-S | ₹12,250 STRAP-225 MM 675X370X725





OP-09-S / OP-50-S / OP-10-S OP-10-P | ₹11,000 STRAP-100 MM/300 MM/225 MM PTRAP-540X380X395







OP-17-S | ₹11,000 STRAP-225MM 670X380X730





OP-31-S / OP-32-S OP-33-S / OP-31-P | ₹11,000

S TRAP - 225 MM / 300 MM / 100 MM P TRAP - 650X370X740





OP-19-S / OP-19-P | ₹11,000

STRAP - 230 MM PTRAP - 660X355X750





OP-56-S | ₹11,000 STRAP-300MM 670X370X740



OP-39-S | ₹11,000 STRAP-300 MM 675X370X725





OP-11-S / OP-11-P | ₹9,750 S TRAP 220 MM P TRAP - 665X350X750



OP-14-S / OP-14-P | ₹9,750 STRAP-225 MM PTRAP-640X345X710



OP-18-S | ₹9,750 STRAP-225 MM 650X355X750

EWC & ORISSA PANS



ECS-25-S | ₹7,000 S TRAP - 100 MM 545X350X410



ECS-25-SA | ₹7,000 STRAP-100 MM 555X358X405



ACS-21-S | ₹5,000 STRAP - 570X460X400 SC-21-AC | ₹1,000



ACS-21-P | ₹5,000 PTRAP-560X460X410 SC-21-AC | ₹1,000



ECS-30-S / ECS-30-P | ₹3,900 SQUARE EWC WITH PP SEAT COVER STRAP-100 MM PTRAP-445X460X400



ECS-24-S | ₹2,900 STRAP - 575X365X400 COMPATIBLE ALLEN KEY BOLTS: SC-21-MX | ₹600 SC-HD-MN / SC-HD-MS ₹800 / ₹1,000



ECS-22-S | ₹2,900 STRAP - 575X365X400 COMPATIBLE ALLEN KEY BOLTS: SC-21-MX | ₹600 SC-HD-MN / SC-HD-MS ₹800 / ₹1,000





ECS-21-PH / ECS-21-PR /
ECS-21-PG | ₹2,300
PTRAP - 530X355X400
COMPATIBLE ALLEN KEY BOLTS:
SC-21-MX | ₹600
SC-HD-MN / SC-HD-MS
₹800 / ₹1,000



ECS-28-S | ₹2,300 STRAP - 595X360X405 COMPATIBLE ALLEN KEY BOLTS: SC-28-X | ₹600 SC-28-N | ₹800



ECS-28-P | ₹2,300 PTRAP - 595X360X405 COMPATIBLE ALLEN KEY BOLTS: SC-28-X | ₹600 SC-28-N | ₹800



ECS-20-P | ₹2,100 PTRAP-480X360X390 COMPATIBLE ALLEN KEY BOLTS: SC-20-MX | ₹600



PN-03-X | ₹2,100 23" - DEPTH - 240 MM 585X440X310 PN-03-BR | ₹2,300 23" BOX RIM - DEPTH - 250 MM 445X590X300



PN-02-X | ₹1,950 20" - DEPTH - 190 MM 505X415X250 PN-02-BR | ₹1,950 21" BOX RIM - DEPTH - 210 MM 425X555X310



PN-02-CT | ₹1,550 20" - DEPTH - 140 MM -515X430X180 DEPTH - 130 MM 430X535X170

TABLE-TOP BASINS



TT-61-X | ₹9,000

700X380X145





TT-34-X | ₹8,000

610X350X115





TT-75-X | ₹8,000

405X405X145 MATT WHITE DIAMONND CUT DESIGNER BASIN



TT-75-GRE | ₹8,000

405X405X145 MATT GREY DIAMONND CUT DESIGNER BASIN



TT-52-X | ₹6,000 520X370X150





TT-53-X | ₹6,000 580X390X145



TT-32-X | ₹6,000

440X440X140





TT-50-X | ₹5,500

545X385X145





TT-36-X | ₹4,500



TT-35-X | ₹4,500





TT-24-X | ₹4,500 610X410X110

TT-28-X | ₹4,500

400X300X120



TT-31-X | ₹4,500 505X390X145





TT-51-X | ₹4,000

370X370X120





TT-23-X | ₹4,000

570X400X130 CAN ALSO BE USED AS WALL-MOUNTED



TT-25-X | ₹4,000 480X360X135



TT-22-X | ₹3,000

460X360X135 CAN ALSO BE USED AS WALL-MOUNTED



TT-29-X | ₹2,900

400X400X180



TT-30-X | ₹2,600

415X347X160

WALL-MOUNTED BASINS



WM-25-X | ₹2,700 560X460X180 COMPATIBLE WITH FULL PEDESTAL FP-23-S / FP-23-A / FP-23-Y ₹1,850



WM-23-X | ₹2,400 615X475X200 COMPATIBLE WITH FULL PEDESTAL FP-23-S / FP-23-A / FP-23-Y ₹1,850



WM-21-X | ₹2,200

575X430X200

COMPATIBLE WITH HALF PEDESTAL

HP-21-XS

₹1,500

COMPATIBLE WITH FULL PEDESTAL

FP-23-S / FP-23-A / FP-23-Y

₹1,850



WM-41-X | ₹2,200 WALL-MOUNTED AND TABLE MOUNTED BASIN 430X295X130





WM-29-X | ₹1,900 580X460X230 COMPATIBLE WITH FULL PEDESTAL FP-29-X ₹1,850



WM-32-X | ₹1,850

525X380X195

COMPATIBLE WITH HALF PEDESTAL

HP-32-X

₹1,650

COMPATIBLE WITH FULL PEDESTAL

FP-28-X

₹1,850



WM-31-X | ₹1,850 450X355X135 COMPATIBLE WITH HALF PEDESTAL HP-31-X ₹1,150



WM-22-X | ₹1,850 565X420X200 COMPATIBLE WITH FULL PEDESTAL FP-22-X ₹1,850



WM-28-X | ₹1,650 525X435X225 COMPATIBLE WITH FULL PEDESTAL FP-28-X ₹1,850



WM-27-X | ₹1,650 475X375X185



WM-19-X | ₹1,600 410×360×150



WM-26-X | ₹1,350 450X320X205



WM-30-X | ₹1,350440X340X190



WM-18-X | ₹1,250 400X320X140

PEDESTRALS



FP-28-X | ₹1,850 FULL PEDESTAL - 175X180X710 COMPATIBLE WITH WM-28-X/WM-32-X ₹1,650 / ₹1,850



FP-22-X | ₹1,850 FULL PEDESTAL - 180X180X710 COMPATIBLE WITH WM-22-X ₹1,850



FP-23-S / FP-23-Y | ₹1,850 FULL PEDESTAL - 195X180X705 COMPATIBLE WITH WM-21-X, WM-23-X & WM-25-X ₹2,200 / ₹2,400 / ₹2,700



FP-23-A | ₹1,850 FULL PEDESTAL - 195X200X710 COMPATIBLE WITH WM-21-X, WM-23-X & WM-25-X ₹2,200 / ₹2,400 / ₹2,700



FP-29-X | ₹1,850 FULL PEDESTAL - 205X195X725 COMPATIBLE WITH WM-29-X ₹1,900



HP-32-X | ₹1,650

HALF PEDESTAL - 225X260X310

COMPATIBLE WITH

WALL-MOUNTED BASIN WM-32-X

₹1,850



HP-24-X | ₹1,650

HALF PEDESTAL - 210X270X360

COMPATIBLE WITH WM-24-X

₹2,400



HP-21-XS | ₹1,500 HALF PEDESTAL - 190X300X340 COMPATIBLE WITH WM-21-X ₹2,200



HP-31-X | ₹1,150 HALF PEDESTAL - 200X175X290 COMPATIBLE WITH WM-31-X ₹1,850

UNDER-COUNTER BASINS



UC-24-X | ₹2,750 540X445X200



UC-26-X | ₹2,450 560X410X210



UC-22-X | ₹2,450 550X400X220

TOP COUNTER BASINS



CORNER BASINS



415X400X135



CB-03-X | ₹1,750 380X350X135



CB-02-X | ₹1,600 430X430X200

INTEGRATED ONE-PIECE BASINS





IC-21-X | ₹7,250 440X480X370

IC-22-X | ₹8,250 490X430X380

GLOSSY BLACK SANWARE*



WH-90-BLK* | ₹20,000 WALL-HUNG CLOSET - 555X370X340







WH-91-BLK* | ₹19,000 WALL-HUNG CLOSET - 535X360X390







WH-92-BLK* | ₹17,500 WALL-HUNG CLOSET - 520X365X360







TT-93-GBL* | ₹9,000 TABLE-TOP BASIN - 595X400X155



TT-92-GBL* | ₹9,000 TABLE-TOP BASIN - 590X400X135



TT-90-GBL* | ₹9,000 TABLE-TOP BASIN - 600X345X110



TT-94-GBL* | ₹9,000 TABLE-TOP BASIN - 500X400X155





C-230-GBL* | ₹2,250 WASTE COUPLING

IVORY SANWARE*



ECS-24-IS* | ₹3,350 CONCEALED EUROPEAN WATER CLOSET STRAP - 370X560X410



ECS-21-IS* | ₹2,300 EUROPEAN WATER CLOSET STRAP - 365X510X410



WM-35-I* | ₹1,900 WALL-MOUNTED BASIN 445X595X310




PT-27-I* | ₹1,300 PVC SINGLE FLUSH CISTERN DISCHARGE CAPACITY:

♦ 10 L



SEAT COVER



SANITARY WARE ESSENTIALS PVC & CONCEALED CISTERNS

Essentials | PVC Flush Tanks | Mechanical Concealed Cistern | Mechanical Push Plates Pneumatic Concealed Cistern | Pneumatic Push Plates | Concealed Cistern Accessories

Each product gives an assurance of durability and perfect finish, bringing alive the philosophy that your bathroom can be the most stunning element of your home.





Durable



Anti-Bacterial



Dirt Resistant



Leak-proof Single Body Construction



Slim Concealed Cistern



Soft-push Flushing

ESSENTIALS



URS-25-M | ₹15,000 URINAL WITH INTEGRATED SENSOR 310X325X550



UR-21-LS | ₹5,000 FLAT BACK URINAL- LARGE WITH SPREADER 400X380X610



UR-21-L | ₹4,300 FLAT BACK URINAL - LARGE 385X320X615



UR-22-MS | ₹3,100 FLAT BACK URINAL - MEDIUM 300X350X500



DP-21-X | ₹2,200DIVISION PLATE - 125X360X715



UR-21-S | ₹1,900 FLAT BACK URINAL - SMALL 315X280X465



RB-02-X | ₹900 RACK BOLT 12 MM COMPATIBLE WITH ALL WALL-HUNGS EXCLUDING 9 SERIES



RB-03-X | ₹150 RACK BOLT 10 MM COMPATIBLE WITH WALL MOUNT BASINS



AB-01-X | ₹900 SE 16 MM ALLEN KEY BOLT COMPATIBLE WITH WH-35-P AND WH-36-P



SC-HD-MN | ₹800 HEAVY-DUTY SEAT COVER SC-HD-MS | ₹1,000

HEAVY-DUTY SEAT COVER WITH SOFT-CLOSE COMPATIBLE WITH ECS-21-SH/SO/SR*, ECS-21-PR/PH, ECS-22-S, ECS-24-S AND ECS-24-SB



SC-21-MX | ₹600 SEAT COVER COMPATIBLE WITH ECS-21-SH / SO / SR*, ECS-21-PR / PH, ECS-22-S, ECS-24-S AND ECS-24-SB



P-TR-01 | ₹400 PTRAP

PVC FLUSH TANKS











MECHANICAL CONCEALED CISTERN





BS-CC-B2

CONCEALED CISTERN WITH FRAME ALONG WITH ACCESSORIES

₹7,800



BS-CC-B1
CONCEALED CISTERN WITHOUT FRAME
₹4,900

MECHANICAL PUSH PLATES



BS-PL-01 CHROME SQUARE PLATE ₹900



BS-PL-02 CHROME ROUND PLATE ₹900



BS-PL-03
BLACK AND CHROME SQUARE PLATE
₹900

PNEUMATIC CONCEALED CISTERN





BS-PN-03 CONCEALED CISTERN FULL FRAME WITH ACCESSORIES ₹9,200



BS-PN-02 CONCEALED CISTERN HALF FRAME WITH ACCESSORIES ₹7,800



BS-PN-01 CONCEALED CISTERN WITHOUT FRAME ₹4,900

PNEUMATIC PUSH PLATES



BS-PL-11 CHROME ROUND BUTTON ₹1,500



BS-PL-12 CHROME SQUARE BUTTON ₹1,500

CONCEALED CISTERN ACCESSORIES

CC-AC-01 DRAIN PIPE SET ₹1770 COMPATIBLE WITH - FRAME CISTERN BS-CC-B2









PROTECTION CAP



ADAPTER SLEEVE

WALL HUNG CLOSET

| Cat Code | MRP | Shape | Bowl design | Installation type | Seat Cover(HD/UF) | Dist. B/W Inlet and Outlet | Rack bolt Dist. |
|-----------|-------|----------|---------------|--------------------|-------------------|----------------------------|-----------------|
| WH-26-CS | 4600 | Round | Box Rim | Rack Bolt | | 135 | 215 |
| WH-19-P | 5400 | Round | Open Rim | Rack Bolt | | 135 | 225 |
| WH-26-P | 5400 | Round | Box Rim | Rack Bolt | | 130 | 230 |
| WH-19-PG | 5400 | Round | Open Rim | Rack Bolt | | 135 | 220 |
| WH-33-P | 6500 | Round | Box Rim | Rack Bolt | | 135 | 200 |
| WH-22-P | 6500 | Round | Box Rim | Rack Bolt | HD with Q hinges | 130 | 240 |
| WH-23-P | 7500 | Square | Box Rim | Rack Bolt | | 135 | 230 |
| WH-51-P | 7500 | Cuboidal | Box Rim | Rack Bolt | | 135 | 240 |
| WH-32-P | 8500 | Round | Rimless | Allen Bolt | HD with Q hinges | 135 | 210 |
| WH-29-P | 8500 | Round | Rimless | Allen Bolt | HD with Q hinges | 130 | 210 |
| WH-42-P | 8500 | Round | Rimless | Allen Bolt | HD with Q hinges | 135 | 210 |
| WH-25-P | 8500 | Round | Box rim | Allen Bolt | HD with Q hinges | 135 | 210 |
| WH-37-P | 8500 | Round | Rimless | Allen Bolt | HD with Q hinges | 135 | 205 |
| WH-31-P | 9000 | Square | Rimless | Rack Bolt | HD with Q hinges | 140 | 230 |
| WH-24-P | 9000 | Square | Rimless | Rack Bolt | | 135 | 225 |
| WH-52-P | 9000 | Square | Rimless | Allen Bolt | HD with Q hinges | 135 | 225 |
| WH-51-UF | 9000 | Cuboidal | Box Rim | Rack Bolt | UF | 135 | 240 |
| WH-29-UF | 10000 | Round | Rimless | Allen Bolt | UF | 130 | 210 |
| WH-32-UF | 10000 | Round | Rimless | Allen Bolt | UF | 135 | 210 |
| WH-35-P | 11500 | Round | Rimless | Blind Installation | HD with Q hinges | 135 | 180 |
| WH-31-PJ | 11500 | Square | Rimless | Rack Bolt | | 140 | 230 |
| WH-39-P | 11500 | Round | Rimless | Allen Bolt | | 135 | 180 |
| WH-40-P | 13000 | Square | Rimless | Allen Bolt | | 135 | 180 |
| WH-39-UF | 13000 | Round | Rimless | Allen Bolt | UF | 135 | 180 |
| WH-36-P | 13000 | Square | Rimless | Blind Installation | | 130 | 180 |
| WH-53-P | 13000 | Round | Rimless | Allen Bolt | HD with Q hinges | 135 | 180 |
| WH-92-P | 14500 | Round | Box Rim | Allen Bolt | UF | 135 | 230 |
| WH-40-UF | 14500 | Square | Rimless | Allen Bolt | UF | 135 | 180 |
| WH-91-P | 16000 | Round | Box Rim | Allen Bolt | UF | 135 | 225 |
| WH-90-P | 17000 | Square | Box Rim | Blind Installation | UF | 130 | 180 |
| WH-92-BLK | 17500 | Round | Box Rim | Allen Bolt | UF | 135 | 230 |
| WH-94-P | 18000 | Round | Box Rim | Allen Bolt | UF | 130 | 205 |
| WH-97-P | 18000 | Round | Rimless | Allen Bolt | UF | 135 | 205 |
| WH-95-P | 18000 | Round | Box Rim | Allen Bolt | UF | 135 | 180 |
| WH-91-BLK | 19000 | Round | Box Rim | Allen Bolt | UF | 135 | 225 |
| WH-96-P | 19000 | Square | Box Rim | Allen Bolt | UF | 135 | 180 |
| WH-81-P | 19000 | Round | Rimless | Blind Installation | UF | 135 | 180 |
| WH-84-P | 19000 | Round | Truly Rimless | Blind Installation | UF | 135 | 180 |
| WH-82-P | 19000 | Square | Rimless | Blind Installation | UF | 135 | 180 |
| WH-83-P | 19000 | Round | Rimless | Blind Installation | UF | 135 | 180 |
| WH-90-BLK | 20000 | Square | Box Rim | Blind Installation | UF | 135 | 180 |
| WH-BG-70 | 26000 | Round | Truly Rimless | Blind Installation | UF | 135 | 180 |
| WH-MB-70 | 26000 | Round | Truly Rimless | Blind Installation | UF | 135 | 180 |
| WH-MG-70 | 26000 | Round | Truly Rimless | Blind Installation | UF | 135 | 180 |

ONE PIECE WATER CLOSET

| Cat Code | MRP | Size | Shape | Flushing | Design attribute | Seat Cover(HD/UF) |
|----------|-------|------------|--------|------------------|-----------------------|-------------------|
| OP-18-S | 9750 | 9" S trap | Square | Washdown | Concealed trap | HD |
| OP-14-S | 9750 | 9" S trap | Square | Washdown | Concealed trap | HD |
| OP-11-S | 9750 | 9" S trap | Square | Washdown | Concealed trap | HD with Q hinges |
| OP-14-P | 9750 | P trap | Square | Washdown | Concealed trap | HD |
| OP-19-S | 11000 | 9" S trap | Square | Washdown | | HD with Q hinges |
| OP-17-S | 11000 | 9" S trap | Square | Washdown | | HD with Q hinges |
| OP-31-S | 11000 | 9" S trap | Round | Washdown | | HD with Q hinges |
| OP-33-S | 11000 | 4" S trap | Round | Washdown | | HD |
| OP-32-S | 11000 | 12" S trap | Round | Washdown | | HD |
| OP-19-P | 11000 | P trap | Square | Washdown | | HD with Q hinges |
| OP-56-S | 11000 | 12" S trap | Square | Washdown | | |
| OP-39-S | 11000 | 12" S trap | Round | Washdown | | HD |
| OP-31-P | 11000 | P trap | Round | Washdown | | HD |
| OP-09-S | 11000 | 4" S trap | Square | Washdown | Rimless | HD |
| OP-50-S | 11000 | 12" S trap | Square | Washdown | Rimless | HD |
| OP-10-S | 11000 | 9" S trap | Square | Washdown | Rimless | HD |
| OP-10-P | 11000 | P trap | Square | Washdown | Rimless | HD |
| OP-11-P | 9750 | P trap | Square | Washdown | | HD |
| OP-55-S | 12250 | 12" S trap | Round | Siphonic | Rimless | |
| OP-51-S | 12250 | 12" S trap | Round | Siphonic | | HD with Q hinges |
| OP-25-P | 12250 | P trap | Square | Washdown | | |
| OP-25-S | 12250 | 9" S trap | Square | Washdown | | |
| OP-58-S | 12250 | 12" S trap | Round | Siphonic | Rimless | HD with Q hinges |
| OP-12-S | 12250 | 9" S trap | Round | Siphonic | | HD with Q hinges |
| OP-19-UF | 12500 | 9" S trap | Square | Washdown | | UF |
| OP-17-UF | 13750 | 9" S trap | Square | Washdown | | UF |
| OP-35-S | 14500 | 9" S trap | Round | Siphonic | Rimless | HD |
| OP-24-S | 14500 | 9" S trap | Square | Washdown | | |
| OP-30-S | 14500 | 9" S trap | Round | Siphonic | | |
| OP-57-S | 14500 | 12" S trap | Round | Siphonic | Rimless | HD with Q hinges |
| OP-93-S | 14500 | 9" S trap | Square | Siphonic 6D | Rimless | HD |
| OP-66-S | 15500 | 9" S trap | Round | Siphonic 6D | Rimless | HD with Q hinges |
| OP-62-S | 15500 | 9" S trap | Round | Siphonic 4D | Rimless | HD with Q hinges |
| OP-29-SR | 15500 | 12" S trap | Round | Siphonic 4D | Rimless | |
| OP-29-S | 15500 | 12" S trap | Round | Siphonic 4D | Rimless | |
| OP-94-S | 15500 | 8" S trap | Round | Siphonic Tornado | Rimless | HD |
| OP-62-UF | 17000 | 9" S trap | Round | Siphonic 4D | Rimless | UF |
| OP-66-UF | 17000 | 9" S trap | Round | Siphonic 6D | Rimless | UF |
| OP-28-S | 17500 | 9" S trap | Round | Siphonic 4D | Seamless covered trap | |
| OP-28-SR | 17500 | 9" S trap | Round | Siphonic 4D | Seamless covered trap | |
| OP-91-S | 19000 | 8" S trap | Round | Siphonic 4D | Rimless | HD with Q hinges |
| OP-81-S | 19000 | 9" S trap | Round | Siphonic 4D | Rimless | HD with Q hinges |
| OP-82-S | 19000 | 12" S trap | Round | Siphonic 4D | Rimless | HD with Q hinges |
| OP-92-S | 19000 | 12" S trap | Round | Siphonic 4D | Rimless | HD with Q hinge |



VANITIES

Floor-mounted Vanities

A bathroom is not complete without a beautiful modern vanity and when you have one from Bathsense, you not only get an impressively good-looking and colourful cabinet but a considerable amount of space too - carved out to fit all your bathroom essentials and to keep your bathroom neat and clutter-free.





Ergonomic and Functional Design

Optimum counter top height

Maximum usable storage space

Elegant shade and finish options

Aluminium legs and handles for longer durability



High Density & High Moisture Resistant Material (HDMR)

High resistance to water and no disintegration of wood

8 mm thick edge-bend for no sharp edges

Use of precision machineries for ensuring durability and superior build quality



Soft-close Doors and Drawer Systems

Unmatched warranty on hinges
Synchronized undermount runner

MODULE 1 - 24" & 32"



VALENCIA ASH

VFM124A

₹17,000
610(W) × 450(D) × 820(H)



CHAMPAGNE

VFM124B

₹17,000

610(W) × 450(D) × 820(H)



CRÈME MARQUINA

VFM124D

₹16,000

610(W) x 450(D) x 820(H)



VALENCIA ASH

VFM132A

₹18,000

800(W) × 450(D) × 820(H)



CHAMPAGNE

VFM132B

₹18,000

800(W) × 450(D) × 820(H)



CRÈME MARQUINA ∨FM132D ₹19,000 800(W) × 450(D) × 820(H)

HANDLE & LEG OPTIONS FOR VFM124D & VFM132D



ROSE GOLD (VALHRG) ₹5,000



MATTE BLACK (VALHMB) ₹2,500



FRENCH GOLD (VALHGD) ₹5,000

(EACH SET CONSISTS OF 4 LEGS AND 2 HANDLES)

COMPATIBLE BASIN



MODULE 2 - 24"



VALENCIA ASH

VFM224A

₹22,000

610(W) × 450(D) × 765(H)



CHAMPAGNE

VFM224B

₹22,000

610(W) × 450(D) × 765(H)



CRÈME MARQUINA

VFM224D

₹21,000

610(W) × 450(D) × 765(H)



GREY MARQUINA VFM224E ₹21,000 610(W) × 450(D) × 765(H)



WOOD & SOLID

VFM224C*

₹20,000

610(W) × 450(D) × 765(H)

HANDLE & LEG OPTIONS FOR VFM224D & VFM224E



ROSE GOLD (VALHRG) ₹5,000



MATTE BLACK (VALHMB) ₹2,500



FRENCH GOLD (VALHGD) ₹5,000

(EACH SET CONSISTS OF 4 LEGS AND 2 HANDLES)

SLAB



MODULE 2 - 32"



VALENCIA ASH

VFM232A*

₹26,000

800(W) × 450(D) × 765(H)



CHAMPAGNE

VFM232B*

₹26,000

800(W) × 450(D) × 765(H)



CRÈME MARQUINA

VFM232D*

₹26,000

800(W) × 450(D) × 765(H)



CRÈME MARQUINA VFM232E* ₹26,000 800(W) × 450(D) × 765(H)

HANDLE & LEG OPTIONS FOR VFM232D & VFM232E



ROSE GOLD (VALHRG) ₹5,000



MATTE BLACK (VALHMB) ₹2,500



FRENCH GOLD (VALHGD) ₹5,000

(EACH SET CONSISTS OF 4 LEGS AND 2 HANDLES)

SLAB





BATHSENSE веѕроке



· Our Process To Bring Your Visual To Life ·



First-in-class consultation



Design delivery within 48 hours



Unveiling of the refined design blueprint

The Unparalleled Bespoke advantage



Highly Qualified Professionals



2D Layouts + 3D Renders + Moodboard



2 free revisions at no cost

Book an appointment now

designed by an expert in just ₹3000



Scan Here











The Bathsense Bespoke Magic

Watch the transformation unfold



Client Requirements

- Wet & Dry Area Separation
- Illusion of an extended-looking space
- New Mirror Integration
- Modern Looking Bathroom



Expert Design Solution

- A tile drop for segregation
- Space optimisation through a wall-hung basin
- LED- Backlit Mirror for a chic look
- Urban Vogue Theme & Canvas Fittings for a modern look



Client Requirements

- Luxurious look
- Glass enclosure for the shower (slide)
- More storage
- Sanctuary-inspired design



Expert Design Solution

- French gold fittings to add luxe
- Gold Glass sliding enclosure for the shower
- Space optimisation through vanity installation
- Executed a rustic sanctuary design

AFTER SALES



Unmatched warranty of 10 years for EssEss & Bathsense.



A dedicated Customer Toll-Free number for complaint registration and tracking.



160+ technicians across the country, resolving issues in the remotest locations.



Zero cost of servicing for parts covered under warranty.



A benchmarked time for complaint closure within 48 working hours.



Paperless warranty through warranty registration.

Zero cost of servicing, creating value for money throughout the life of the product

ISO Certified





After-Sales Service Process
Certified with ISO 9001:2015
Standard Quality Management System





UPTO 12 YEAR WARRANTY



*As per the Asian Paints warranty policy.

Toll-free Number: 1800-266-2079 Website: www.bathsense.com

Prestigious Certifications



To validate the standards we maintain, the Asian Paints Bath Division's After-sales service is certified by ISO 9001:2015.



It is also a certified member of the Indian Green
Buildings Council - a community of entities in the
construction industry with a commitment towards
maximum water conservation through the
manufacturing of water-saving products.



The Asian Paints Bath Division has acquired 'Water Efficient Products-India' (WEP-I) and 'Green' certification for 69 products from IAPMO (The International Association of Plumbing and Mechanical Officials). The products have been awarded the highest possible '3 star' rating, qualifying them to be supplied to IGBC Platinum rated buildings.

Warranty Details

Asian Paints Limited ("Company") products mentioned in the below table used in residential and non-residential segments (as specified in conditions of usage) are warranted to be free of defects in the material and workmanship for the period set forth in the warranty coverage table as detailed below, commencing from the date of sale of Asian Paints Limited Faucet products to the original purchaser subject to certain terms and conditions as appearing hereinafter.

| Products | Residential | Commercial |
|--|-----------------------|------------|
| Faucets And Upper Parts Of Concealed Bodies | 10 (12 For Ap Royale) | 7 |
| Concealed Bodies (Other Than Flush Valve), Shower Arms, Bottle Traps,waste Coupling | 12 | 7 |
| Flush Valves (Essess) | 3 | 2 |
| Flush Valves (AP Bath Essentials) | 10 | 7 |
| Showers | 3 | 2 |
| Accessories | 3 (5 For Ap Royale) | 2 |
| Health Faucets | 3/1.5 | 2/1 |
| Extension Nipples | 12 | 7 |
| Kitchen Sinks (Deep Drawns As Well As Handmade Sinks) | 25 | 12 |
| Quartz Kitchen Sinks | 5 | 3 |
| Thermostatic Diverters | 12 | 7 |
| Auto-close Taps | 5 (1 For Essess) | 1 |
| Sensors Ano Electrical Equipment In Faucets | 1 (2 For Bathsense) | 1 |
| Vanities# | 2 | 1 |
| Connection Hoses | 1 | 1 |
| Project Angle Cock: ABS Handle | 5 | 3 |
| Canvas Fittings -PTFE Coating Only | 25 | 7 |
| Canvas Fittings -PVD Coatingonly | 12 | 7 |
| Ceramics | 10 | 5 |
| PP Seat Covers*** | 2 | 1 |
| UF Seat Covers*** | 5 | 2 |
| Seat Cover Cartridges And Flush Fittings For Ceramics | 2 | 1 |
| Concealed Cistern Body (Tank) | 10 | 5 |
| Exposed (PVC) Cistern Body (Tank) | 2 | 1 |
| Concealed Cistern Internal Parts-drain valve, fill valve, angle cock* | 5 | 1 |
| Exposed (PVC) Cistern Internal Parts* | 2 | 1 |
| Concealed Cistern Plates** | 5 | 2 |
| Sensors And Electronics Systems In Ceramics | 1 | 1 |

^{*}Drain Valve, Fill Valve, Angle Cock etc. in case of both concealed and exposed cisterns.

^{**} Applicable to finish and plating, functional warranty same as Cistern Body.

^{***} Does not cover cartridges and functional components, and colour fading.

^{*}Applies to the Wooden Cabinets and Doors, functional warranty for hardware as specified.

Conditions of Usage

Caution: Do not use white cement or high lime content cement to install the toilet. The expansion of cement due to a rise in temperature may cause the toilet to crack. The company is not responsible for any damage caused because of this.

- 1. This warranty is valid only if the product (other than Ceramics) is used under the specified Limits of water conditions listed as below
 - Pressure between 0.5 and 5 bar
 - Total Dissolved Solids: Below 850 PPM
 - Total hardness: Below 400 PPM
 - pH: between 6.5 and 8.5
 - Total Suspended Solids: Below 30 mg/L

2. For Ceramics.

- the recommended flushing system for Wall hung is Concealed Cisterns and EWC is PVC Cisterns. If any other flushing system like Flush Valve is used, the recommended working pressure is >=2 bar.
- For flush tank of One piece closets, minimum water level should be set at 6 liters
- Improper flushing caused due to flushing system or pressure not as per recommendations not covered under warranty

3.In addition to the generic conditions as in '1' above, the following additional conditions apply to specific products

3a.Showers:

- Product replacement claims caused by Nozzle blockage due to deposition shall not be covered under warranty (other than in case of self-cleaning showers)
- Warranty will be valid only if the shower is used with flow restrictor provided with the product
- 3b. Health Faucet: Bursting of the hose pipe is not covered under warranty

3c. Sensor Based Products:

- Warranty is limited to manufacturing defects
- Warranty does not cover damages to the product due to Voltage fluctuations, Water ingress due to improper installation/handling etc.
- Change of battery in case of products with DC supply is not covered under warranty

3d. Extension Nipples:

- Warranty is valid only if the product is maintained in the original dimensions and surface condition in which it was supplied in.
- Length of the nipple to be used should be selected in accordance with the installation requirements.
- Thread of the nipple should be connected directly to the thread of the pipe/product that it is used with, and no change to be made to the original dimensions. Any changes to the product like Cutting of thread will void the warranty.

3e. Waste Couplings:

- Only damage to the thread or breakage is covered under warranty provided the product is installed in the original dimensions.

 Any changes to the product like Cutting of thread will void the warranty
- Deposition /discoloration occurring during usage not covered under warranty

3f. Sinks

- Warranty applies to Sink Body in Stainless steel for any manufacturing defects and rusting
- Warranty does not apply to chip-off or fading of protective coating on under-surface of sink body.
- Warranty does not cover defects or damage caused by use of acids, abrasives, improper cleaning and lack of maintenance, mechanical damage caused during installation or usage, and scratches/dents caused by normal wear and tear
- Sink body comes with protective lamination on top surface, to be peeled off before use only after any construction work is completed
- 4. Upper Parts of Concealed Bodies: Warranty shall be void if Upper parts are not installed with the concealed body of the same make.

5.Ceramics and Flush fittings: Warranty will not cover below

- Colour fading due to cleaning with chemicals other than recommended cleaning agents like Viroprotek or equivalent reputed brands
- Problems arising in push buttons due to use of harsh cleaning agents (only soap water with dry cloth to be used for cleaning)
- Problems arising due to use of Cleaning agents on Plastic parts like seat covers
- Problems arising due to debris and other impurities present in the water, above the specified limits of TSS as above
- Inadequate Flushing in case of Siphonic closets if the length of the outlet connection pipe is higher than 6 meters
- Flush valve if used along with rimless wall hungs, this can lead to Splashing issues and will not be covered under warranty

6.Pressure Reducer is recommended for usage in the line when installing cisterns and flushing systems to limit the pressure to the specified conditions as above.

7. Seat Covers:

- Problems occurring in hydraulic function, hinges etc. on account of jets installed and application of force for closing in case of soft-close seat covers not covered under warranty.
- Seat covers should be cleaned only with mild soap and water. Cleaning agents recommended for use of cleaning ceramics and tiles are not suitable for seat covers and can result in damage of the surface.
- Colour fading due to use of cleaning agents on Seat Covers not covered under warranty.

Parts Excluded from Warranty

- 1. Aerator used at the outlet of the faucet is a plastic part and replacement of the same is not covered under warranty.
- 2.Service cost for cleaning/replacement of aerator in case the water conditions are not as per specified limits will need to be borne by the consumer.
- 3.Rubber parts except those which are internal to the spindle/cartridge/piston/flush fitting are not covered under warranty.
- 4.In case of Sinks, Waste/Drain coupling (consisting of ABS components) and Rubber parts are not covered under warranty.

Terms and Conditions

- 1. The warranty shall commence from the date of purchase as per invoice. The customer needs to register the warranty with the Company either by contacting its Toll-free Helpline Number 1800-266-2079 or by logging into the website bathsense asian paints com and furnishing all the purchase and personal details as requested by the Company. Alternatively, please contact the dealer from where the purchase has been made, to register the warranty. For the warranty to be valid, its registration needs to be done within 15 (fifteen) days from the date of the purchase of the product.
- 2. This warranty will be effective only if the proof of purchase (i.e. original GST invoice/receipt) and /or Warranty registration document is provided with all warranty claims or requests.

3. CLAIMS AND REPAIRS

- a. For the purpose of claiming warranty, customer will have to share the registered warranty number or proof of purchase and in absence of the same the company will not be held liable for any warranty claim.
- b.Customer shall forthwith notify the Company of the claim providing full details thereof and shall set out the basis on which it believes that the company is liable in terms of the warranty. Company shall appoint authorized personnel to visit the site and assess whether the issue / product falls within the purview of the warranty. The warranty shall be void in case the customer or any third party other than the authorized personnel performs any repairs to or removes or otherwise tampers with any product, prior to such visit by the authorized personnel
- 4. After the Warranty period has lapsed, both the Product & Spare cost and Service Cost will be payable by the consumer
- 5. The company shall make its best endeavor to provide onsite warranty services but due to unavoidable/exceptional circumstances the product may be required for offsite inspection at Company's service center/Service Centre of company's authorized service associate.
- 6.The Company and its Authorized Service Franchisee will make unit repairs or replacements under this warranty within a reasonable period, as determined by the Company or its Authorized Service Franchisee performing the said repair or replacement.
- 7. It is at the option of Company to remedy any defects by repairing or replacing the products of comparable value. However, this warranty shall not apply to the parts there of. Under no circumstances shall claims for refund be accepted under this Warranty.
- 8. The Company will not be held responsible for any defects or damages that may be arising from transportation, or due to improper installation alteration, accidents, misuse, or lack of proper maintenance.
- 9. This warranty does not include payment of and responsibility for any duty, including GST and other central taxes, state taxes or other local taxes as assessed to the parts supplied or repaired during the warranty period.

- 10. The warranty period will start from the date of invoice and shall automatically stand terminated upon the expiry of the requisite warranty period even if the said product has not been installed after purchase or has not been in the use for any part or whole of the warranty period for any reason whatsoever.
- 11. The warranty period shall not start afresh after settlement of the claim.
- 12. In case of products which are discontinued by the Company and the product to be replaced due to agreed defects is still under warranty, the company will have the discretion to provide another product which is equivalent in terms of commercial value.
- 13. In the event of any repairs/replacement of any parts of the Product, this warranty shall thereafter continue and remain in force only for the unexpired period of the original warranty of the Product. Any time consumed for the repair/replacement of parts including transit of the Product or its parts or any period during which the Product has not been used whether under warranty or otherwise shall not be excluded from the warranty period and no extension of the warranty period will be granted.
- 14. This warranty is not valid or effective if the unit/Products are not installed according to the instruction manual or procedure laid down by the Company and the company shall not liable for any damage out of faulty installation.
- 15. Improper handling of the Products automatically terminates and nullifies this warranty. This warranty does not cover problems arising from insufficient water pressure, excessive water impurities/hardness beyond the norms of water as specified in this document or improper care and cleaning. Improper care and cleaning will void the warranty.
- 16. Company is not responsible for labour charges, installation or other incidental or consequential costs
- 17. The Company is not responsible for the cost of removal, return and/or reinstallation of the Product, except cases where Product replacement is established as necessary to resolve the complaint under warranty and carried out by company appointed technician. The company is also not liable to pay for any civil or construction work required during installation of new products or replacement / repairs of old products.
- 18. In the event of non-availability of product, components, or parts due to any reason whatsoever, neither Company not its Authorized Service Franchisee or the Dealer will be held responsible or liable for any delay that may be caused to service/repair/replacement of the product. In the event of identical model or color/color combination is not available for replacement, the Company or its Authorized Service Franchisee or its dealer will replace the definitive / available Product, at its sole discretion, with an equivalent/identical model or color.
- 19. The company will, at its best endeavor, make an effort to carry out repairs at the earliest within responsible period. However, the company is under no obligation to do so in a specified period.
- 20. Warranty does not cover claims for damage caused to product(s) during transportation or installation
- 21. The company at its own discretion can decide to rectify the defect with or without replacement of the parts or product.
- 22. This warranty does not cover any accessories external to the product.
- 23. After completion of warranty period, in case any defect, standard part charges will be charged from customer as per prevailing rates of the company including of any applicable /incidental charges. This will be applicable even if the product is under warranty but is used in a way other than the specified conditions of usage in this document
- 24. The Company will not be held responsible or liable for any special, indirect or consequential damages due to the defective product, or due to defects of any component or part thereof. However, under any circumstance whatsoever the total liability of the Company shall not exceed to actual purchase price of the Product.
- 25. EXCLUSIONS: This warranty will cover only manufacturing defects as mentioned in this document and will not cover any other defects, damages or loss arising out of factors/circumstances out of control of the Company, including but not limited to:
 - Damages caused due to mishandling of the product, incorrect installation of product /spares/accessories or if installation is not as indicated in the user manual; product is not maintained as per recommended practices for care; maintenance/repair carried out by third parties other than authorized personnel; spare parts used are not of our make; connecting, bending, or damages to product during installation
 - Use of any product in a manner inconsistent with the product instructions and/or installation manual or for any purpose other than as mentioned in the document.
 - Improper installation of product or any other components used in installation

- Natural calamities such as earthquakes, cyclones etc.
- Acts of God
- Abuse or negligence by the customer
- Damage or loss resulting from normal and customary wear and tear, such as gloss reduction, scratching or fading over time due to use or cleaning
- Improper cleaning or cleaning with coarse cloth or cleaning practices including but not limited to the use of bleach, alkali, acid cleaners, dry (powder) cleaners or any other abrasive cleaners or the use of metal or nylon scrubbers.
- Fading of material due to sun or chemical exposure
- Damage due to exposure to acids, chemicals, harsh cleaners like phenyls, etc. or use of excessive force
- Damage to the outer finish or coating of the faucets or showers caused due to exposure to acid fumes arising when the tiles or floors in the bathroom are cleaned with cleaning agents which contain acids or chemicals. This can cause a green colour on the products which is a result of the brass alloy (material of construction of the faucet) reacting with these acids
- If the site condition, where the product is installed does not conform to the recommended operating conditions of products
- Defects caused by improper use, as determined by the authorized service personnel
- Damage to the product or any part/s during transportation.
- 26. Force Majeure: The Company shall not be responsible for any failure to perform or for any delay in performance of the terms of this warranty where the failure or delay is due to Force Majeure events/ acts of God which shall include but not be limited to any acts of natural disaster, public enemy, war, riot, act of terrorism, embargo, explosion, sabotage, flood, pandemic, epidemic or any other public health emergency, lockdowns imposed by Municipal Authorities, State or Central Governments, from whatever cause arising; enactment, promulgation or issuance of any laws, regulations, orders or decrees of any competent governmental, regulatory or judicial authority ("Force Majeure Event"). The Company shall however, perform its agreed obligations as soon as reasonably practicable following removal of the cause of the force majeure and/or its effects
- 27. Limitation of Liability: Under no circumstance shall the total liability of the Company exceed to actual purchase price of the product.
- 28. If any dispute arises between the Company and the customer, in respect of this warranty, neither shall commence any court or arbitration proceedings relating to the dispute unless they have first complied through mediation process. In case of any disputes, the same is subject to the exclusive jurisdiction of the courts of Mumbai

General Terms

- Prices as on the date of invoice will be charged and prices are subject to change without prior notice.
- The discount structure to be followed would be the same as earlier and applicable taxes will be charged additionally, as applicable.
- The company, at its discretion, may compensate for the breakages that occur in transit, after evaluation of the claims made. Breakages and damages that occur at the Dealer's shop or site will be to the dealer's/purchaser's account.
- The prices contained herein are applicable for dispatch by road transport from the company's depot.
- For dispatch by any other mode of transport, the difference in freight charges and packing charges will be to the dealer's/ purchaser's account.
- The Company reserves the right to collect advance against order(s).
- The dealer/purchaser placing order or accepting goods, agrees to comply with the provisions of the GST. In the event of the Company becoming liable for payment of any tax, interest, penalty, on account of error/omission/delay/failure by the dealer/purchaser in complying with the provisions of the GST, the Company shall recover such amount along with interest and penalty forthwith.
- The Company, at its sole discretion, will decide not to service orders to a dealer, in case of payment defaults.
- By placing an order or by accepting the goods, the dealer/purchaser agrees to the terms and conditions mentioned herein.
- The Maximum Retail Prices (MRP) of all the products are subject to change.
- The seller is at liberty to sell the products at prices lower than those indicated in the Price List.
- The prices charged by the seller for any product shall not exceed the Maximum Retail Price declared on the packaging.
- The seller shall ensure that the MRP is clearly visible on the box and is not obliterated/hidden by placing any other sticker/label etc, on the MRP and other statutory declarations, appearing on the packaging.
- In case of any dispute, the same is subject to the exclusive jurisdiction of Courts in Mumbai.
- This cancels all the earlier price lists, and is effective for all sales made from the below mentioned dates.
- 18% GST applicable on all the products.
- * Mark means Limited stocks only, ** Mark means Made to Order, # Mark means Codes with brass handles

| NOTES | | |
|-------|------|------|
| | | |
| | | |
| | | |
| | | |
| | | |
| | | |
| | | |
| | | |
| | | |
| | | |
| | | |
| | | |
| | | |
| | | |
| | | |
| | | |
| | | |
| | | |

| NOTES | | |
|-------|------|------|
| | | |
| | | |
| | | |
| | | |
| | | |
| | | |
| | | |
| | | |
| | | |
| | | |
| | | |
| | | |
| | | |
| | | |
| | | |
| | | |
| | | |
| | | |

| NOTES | | |
|-------|------|------|
| | | |
| | | |
| | | |
| | | |
| | | |
| | | |
| | | |
| | | |
| | | |
| | | |
| | | |
| | | |
| | | |
| | | |
| | | |
| | | |
| | | |
| | | |

For feedback/complaints, write to us at Asian Paints Ltd, Asian Paints house, 6A, Shantinagar, Santacruz (E), Mumbai - 400 055, India or call 1800-266-2079 or email bathsense.assure@asianpaints.com.



To get in touch with us or to simply know more, do visit our website by scanning the QR code. (www.bathsense.com)